CrossMark

## Changes in CVD Incidence and Mortality Rates, and Life Expectancy

North Karelia and National

Veikko Salomaa, Arto Pietilä, Markku Peltonen, Kari Kuulasmaa Helsinki, Finland

#### ABSTRACT

During the last 40 years, Finland has experienced a remarkable decline in coronary heart disease and stroke mortality. The latest coronary heart disease mortality figures in the working-age population are <20% of the top figures in the early 1970s. Equal declines can be seen in men and in women, and the improvement extends to elderly populations as well. However, due to the very high historic levels, Finland still continues to have clearly higher cardiovascular mortality than, for example, the Mediterranean countries. Parallel to the decline in cardiovascular mortality, the life expectancy of Finns has increased by 11.6 years in men and by 9.2 years in women. The probability for a 30-year-old man to die of cardiovascular disease has dropped from about 30% in 1970 to 7% in 2013, and for a 30-year-old woman, the corresponding probability has dropped from 13% to about 2%.

Like many other Western countries, Finland experienced a steep increase in cardiovascular mortality after the Second World War. This development peaked in about 1970. Since then, the mortality rates have been declining remarkably rapidly. These changes are best known for coronary heart disease (CHD) mortality, which is described for the working-age population in Figure 1. In the last available year, 2013, the CHD mortality among workingage men and women was <20% of the top figures. However, due to the very high starting level, the CHD mortality rates in Finland are still fairly high compared with most other Western countries, especially to the Mediterranean countries such as Italy and Spain. Substantial geographical differences in cardiovascular and total mortality within Finland have been known since the 1940s [1]. The mortality rates in eastern Finland, including North Karelia, have been clearly higher than in the southwestern parts of the country.

The aims of the present review were to describe the changes in incidence, mortality and 28-day case fatality of CHD and stroke events in North Karelia and in whole Finland from the early 1970s to the latest available year, 2013. We also describe changes in life expectancy of the Finnish population during the same period of time.

#### **METHODS**

The present report is based on record linkage of the country-wide and comprehensive Finnish health care registers and the population census data obtained from Statistics Finland. All deaths in Finland are recorded in the Causes-of-Death Register, which includes the underlying cause of death and, if relevant, direct cause of death and up to 3 contributing causes of death. The doctor in charge of treatment during the last illness assigns the causes of death using the International Classification of Diseases (ICD) codes. The 10th revision of the ICD (ICD-10) has been in use since the beginning of 1996. Autopsies are relatively common in outof-hospital or otherwise unexpected deaths. All hospitalizations are recorded in the National Hospital Discharge Register, where the main cause of hospitalization and up to 3 contributing causes are recorded using the ICD codes. The Causes-of-Death Register and the Hospital Discharge Register can be linked together on the basis of the individual ID code, unique to every resident of Finland. This has been done in the cardiovascular disease register of the National Institute for Health and Welfare (THL), which is the source of the cardiovascular event data presented in this review. The register is publicly available [2].

The trends in cardiovascular disease events in North Karelia and certain other geographical areas in Finland have also been monitored using specific acute myocardial infarction (AMI) and stroke registers, such as the FINMONICA AMI register [3] and the FINMONICA stroke register [4]. After the end of the World Health Organization's MONICA (Multinational Monitoring of Trends and Determinants in Cardiovascular Disease) project these were continued as FINAMI and FIN-STROKE registers [5,6]. Our validation studies comparing these specific AMI and stroke registers with

Dr. Salomaa has received funding from the Finnish Foundation for Cardiovascular Research. The sponsor had no role in the study design, collection, analysis, and interpretation of data, the writing of the manuscript or the decision to submit the manuscript for publication. From the National Institute for Health and Welfare (THL), Helsinki, Finland. Correspondence: V. Salomaa (veikko. salomaa@thl.fi).

GLOBAL HEART © 2016 World Heart Federation (Geneva). Published by Elsevier Ltd. All rights reserved. VOL. 11, NO. 2, 2016 ISSN 2211-8160/\$36.00. http://dx.doi.org/10.1016/ j.gheart.2016.04.005

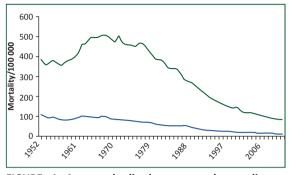


FIGURE 1. Age-standardized coronary heart disease mortality (per 100,000 persons) during 1953 to 2013 in Finland among men (green line) and women (blue line) ages 35 to 64 years.

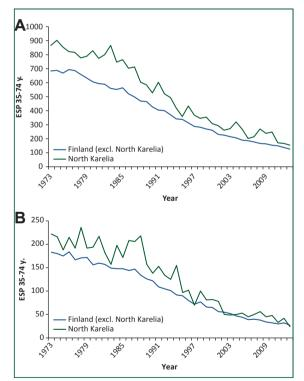


FIGURE 2. Age-standardized trends in coronary heart disease mortality in North Karelia (green line) and in the rest of Finland (blue line) among men (A) and women (B) ages 35 to 74 years. The average annual decline was 4.5% both in North Karelia and in the rest of Finland among men. Among women, the corresponding average annual declines were 5.2% and 5.1%. The *ICD-10* codes I20 to I25 and corresponding *ICD-9* and *ICD-8* codes as the underlying cause of death were taken as coronary deaths in this analysis. ESP, European standard population; *ICD, International Classification of Diseases*.

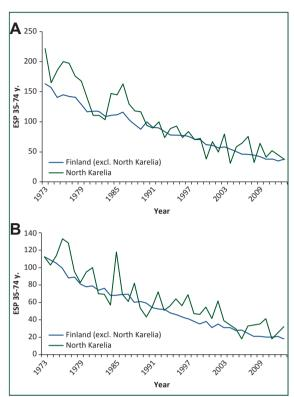


FIGURE 3. Age-standardized trends in stroke mortality in North Karelia (green line) and in the rest of Finland (blue line) among men (A) and women (B) ages 35 to 84 years. The average annual decline was 4.1% in North Karelia and 3.7% in the rest of Finland among men. Among women, the corresponding average annual declines were 3.8% and 4.5%. The *ICD-10* codes I60 to I69 and corresponding *ICD-9* and *ICD-8* codes as the underlying cause of death were taken as stroke deaths in this analysis. Abbreviations as in Figure 2.

data obtained from the country-wide health care registers show that the administrative health care registers are reliable and valid data sources for cardiovascular events in Finland [7,8].

### TRENDS IN CARDIOVASCULAR EVENT RATES

#### CHD and stroke mortality

From 1973 to 2013, the age-standardized average annual decline in CHD mortality among men ages 35 to 74 years in North Karelia was 4.5% (95% confidence interval [CI]: 4.1% to 4.8%; p < 0.0001); in other parts of Finland, it was exactly the same, 4.5% (95% CI: 4.3% to 4.7%; p < 0.0001) (Fig. 2). In total, the decline was 81% in North Karelia and 80% in the rest of the country, as calculated from the mean rates in 1973 to 1975 and 2011 to 2013. Corresponding data in women showed the average annual decline of 5.2% (95% CI: 4.6% to 5.8%;

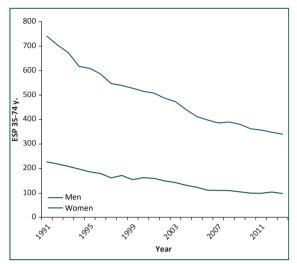


FIGURE 4. The age-standardized incidence of first ever coronary heart disease events in all of Finland among men (blue line) and women (green line) ages 35 to 74 years during the 23-year period 1991 to 2013. For nonfatal events, the *ICD-10* codes 120.0, 121, and 122 (or the corresponding *ICD-9* codes) as the primary cause for hospitalization were used in this analysis. For fatal events, the *ICD-10* codes 120 to 125, 146, R96, and R99 or the corresponding *ICD-9* codes as the underlying or direct cause of death were used. The average annual decline was 3.5% in men and 4.1% in women. Abbreviations as in Figure 2.

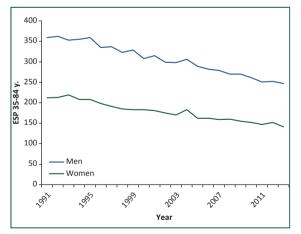


FIGURE 5. The age-standardized incidence of first ever stroke events in all of Finland among men (blue line) and women (green line) ages 35 to 84 years during the 23-year period 1991 to 2013. *ICD-10* codes 160 to 164 and the corresponding *ICD-9* codes as the primary cause for hospitalization or as the underlying or direct cause of death were included in this analysis. The average annual decline was 1.8% in men and 1.9% in women. Abbreviations as in Figure 2.

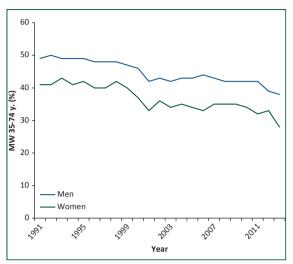


FIGURE 6. The age-standardized 28-day case fatality of acute coronary events, including out-of-hospital coronary deaths, in Finland among men (blue line) and women (green line) ages 35 to 74 years during the 23-year period 1991 to 2013. The last year was cut at November 30, 2013, to enable the 28-day follow-up for all included events. Deaths within the 28-day period with 1 of the *ICD-10* codes I20 to I24, I46, R96, or R99 or the corresponding *ICD-9* codes as the underlying or direct cause of death were considered as fatal events. The average annual decline was 2.0% among men and 2.7% among women. *ICD, International Classification of Diseases;* MW, MONICA weights.

p < 0.0001) in North Karelia and 5.1% (95% CI: 4.7% to 5.4%; p < 0.0001) in other parts of Finland. In total, the decline in women was 84% in North Karelia and 83% in other parts of Finland.

The average annual declines in age-standardized stroke mortality in the age group 35 to 84 years were 4.1% (95% CI: 3.5% to 4.6%; p < 0.0001) in North Karelia and 3.7% (95% CI: 3.6% to 3.9%; p < 0.0001) in the rest of Finland (Fig. 3). Among women, the corresponding declines in stroke mortality were 3.8% (95% CI: 3.1% to 4.4%; p < 0.0001) and 4.5% (95% CI: 4.3% to 4.6%; p < 0.0001). In total, the declines in stroke mortality during the 40-year period 1973 to 2013 were 76%, both in North Karelia and in other parts of Finland among men. Among women, the corresponding declines were 77% in both areas.

#### Incidence of first CHD and stroke events

Data on incidence of first CHD and stroke events were available from 1991 onward. In the whole of Finland, the age-standardized incidence of first CHD events among men ages 35 to 74 years declined on average by 3.5% (95% CI: 3.3% to 3.7%; p < 0.0001) per year and among women by 4.1% (95% CI: 3.5% to 4.4%; p < 0.0001) per year

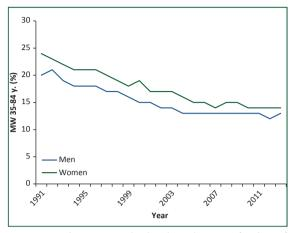


FIGURE 7. The age-standardized 28-day case fatality of acute stroke events in Finland among men (blue line) and women (green line) ages 35 to 84 years during the 23-year period 1991 to 2013. The last year was cut at November 30, 2013, to enable the 28-day follow-up for all included events. Hospitalizations and deaths with the *ICD-10* codes I60 to I64 or the corresponding *ICD-9* codes were included in this analysis. Deaths within the 28-day period with 1 of the *ICD-10* codes I60 to I64 or the corresponding *ICD-9* codes as the underlying or direct cause of death were considered as fatal events. The average annual decline was 2.7% among men and 3.2% among women. Abbreviations as in Figure 6.

(Fig. 4). Corresponding average annual declines in the agestandardized incidence of first stroke events in persons ages 35 to 84 years were 1.8% (95% CI: 1.7% to 2.0%; p < 0.0001) among men and 1.9% (95% CI: 1.7% to 2.1%; p < 0.0001) among women (Fig. 5).

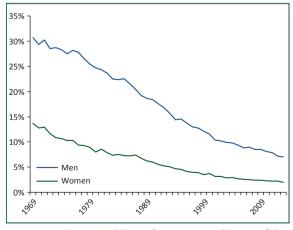


FIGURE 8. The probability of a 30-year old man (blue line) or woman (green line) to die from cardiovascular disease before his/her 70th birthday in Finland during the period 1969 to 2013.

# Trends in 28-day case fatality of CHD and stroke events

The age-standardized 28-day case fatality of CHD events, including out-of-hospital coronary deaths, declined during the period 1991 to 2013 in parallel manner in men and women ages 35 to 74 years and remained consistently higher in men (Fig. 6). Before the mid-1990s, the case fatality changes were modest, but thereafter the level has declined more clearly. On average, the declines were 2.0% (95% CI: 1.7% to 2.2%; p < 0.0001) and 2.7% (95% CI: 2.3% to 3.0%; p < 0.0001) per year among men and women, respectively (Fig. 6). The corresponding declines in the 28-day case fatality of stroke in persons ages 35 to 84 years were 2.7% (95% CI: 2.3% to 3.0%; p < 0.0001) per year in men and 3.2% (95% CI: 2.9% to 3.5%; p < 0.0001) per year in women (Fig. 7).

#### CHANGES IN LIFE EXPECTANCY

During the last 40 years, the life expectancy of a newborn boy has lengthened by 11.6 years and of a newborn girl by 9.2 years [9]. It can be estimated that the declined cardiovascular mortality has contributed in boys about 5 years and in girls about 4.5 years to the lengthening of the life expectancy. The probability of a man or a woman age 30 to die of cardiovascular disease before his or her 70th birthday declined from about 30% in 1970 to about 7% in 2013 among men and from about 13% to 2% among women (Fig. 8).

#### **SUMMARY**

After the start of the North Karelia Project, North Karelia and, since 1977, the whole of Finland have experienced a remarkable decline in CHD and stroke mortality. These declines have been similar in both sexes and have extended to the elderly population as well [10]. Our earlier studies show that all socioeconomic groups have benefitted from the favorable development, although substantial socioeconomic differences still exist [11,12]. Most of the decline seems to be due to the reduced incidence of first events and thus due to primary prevention, but declined case fatality has definitely contributed as well, especially after the mid-1990s. This is obviously due to improved treatment, but the cases may also have become less severe [13]. Our modelled forecast suggests that the favorable development is likely to continue also in the future [14]. In parallel to the decline in cardiovascular mortality, the life expectancy of Finns has lengthened. A substantial part of the improved life expectancy is likely to be due to the decline in cardiovascular mortality.

#### REFERENCES

- Kannisto V. Kuolemansyyt väestöllisinä tekijöinä Suomessa. Helsinki: Kansantaloudellisia tutkimuksia 17; 1947.
- National Institute for Health and Welfare. Cardiovascular disease register. Available at: http://www.thl.fi/cvdr/. Accessed December 2, 2015.
- Salomaa V, Miettinen H, Kuulasmaa K, et al. Decline of coronary heart disease mortality in Finland during 1983 to 1992: roles of incidence,

recurrence, and case-fatality. The FINMONICA MI Register Study. Circulation 1996;94:3130–7.

- Jakovljevic D, Salomaa V, Sivenius J, et al. Seasonal variation in the occurrence of stroke in Finnish adult population: the FINMONICA Stroke Register. Finnish Monitoring Trends and Determinants in Cardiovascular Disease. Stroke 1996;27:1774–9.
- Salomaa V, Ketonen M, Koukkunen H, et al. Decline in out-of-hospital coronary heart disease deaths has contributed the main part to the overall decline in coronary heart disease mortality rates among persons 35 to 64 years of age in Finland: the FINAMI study. Circulation 2003;108:691–6.
- Sivenius J, Tuomilehto J, Immonen-Räihä P, et al., for the FINSTROKE Study Investigators. Continuous 15-year decrease in incidence and mortality of stroke in Finland: the FINSTROKE study. Stroke 2004;35:420–5.
- Pajunen P, Koukkunen H, Ketonen M, et al. The validity of the Finnish Hospital Discharge Register and Causes of Death Register data on coronary heart disease. Eur J Cardiovasc Prev Rehabil 2005; 12:132–7.
- Tolonen H, Salomaa V, Torppa J, et al., for the FINSTROKE Register. The validation of the Finnish Hospital Discharge Register and Causes of Death Register data on stroke diagnoses. Eur J Cardiovasc Prev Rehabil 2007;14:380–5.

- Rapo M. Suomalaisia poikia odottaa läntisen Euroopan lyhyin elämä. Tilastokeskus, Hyvinvointikatsaus. Available at: http://tilastokeskus.fi/ artikkelit/2013/art\_2013-12-09\_014.html; April 2013. Accessed December 2, 2015.
- Koukkunen H, Salomaa V, Lehto S, et al., for the FINAMI Study Group. Coronary events in persons aged 75 years or older in Finland from 1995 to 2002: the FINAMI study. Am J Geriatr Cardiol 2008;17: 78–86.
- Salomaa V, Niemelä M, Miettinen H, et al. The relationship of socioeconomic status to the incidence and prehospital, 28-day, and 1-year mortality rates of acute coronary events in the FINMONICA Myocardial Infarction Register Study. Circulation 2000;101:1913–8.
- Jakovljevic D, Sarti C, Sivenius J, et al. Socioeconomic status and ischemic stroke: the FINMONICA Stroke Register. Stroke 2001;32:1492–8.
- Salomaa V, Ketonen M, Koukkunen H, et al., for the FINAMI Study Group. The effect of correcting for troponins on trends in coronary heart disease events in Finland during 1993–2002: the FINAMI study. Eur Heart J 2006;27:2394–9.
- **14.** Salomaa V, Havulinna AS, Koukkunen H, et al. Aging of the population may not lead to an increase in the numbers of acute coronary events: a community surveillance study and modelled forecast to the future. Heart 2013;99:954–9.