# World Heart Federation Roadmap for Secondary Prevention of Cardiovascular Disease: 2023 Update

LILIANA LARANJO FERNANDO LANAS MARIE CHAN SUN DEBORAH ANNE CHEN LISA HYNES TASNIM F. IMRAN DHRUV S. KAZI ANDRE PASCAL KENGNE MAKI KOMIYAMA MASANARI KUWABARA JEREMY LIM PABLO PEREL DANIEL JOSÉ PIÑEIRO CARLOS I. PONTE-NEGRETTI TANIA SÉVERIN DAVID R. THOMPSON LALE TOKGÖZOĞLU LIJING L. YAN CLARA K. CHOW

### WHF ROADMAP

# ]u[ ubiquity press

GL**®**BAL HEART

\*Author affiliations can be found in the back matter of this article

#### ABSTRACT

**Background:** Secondary prevention lifestyle and pharmacological treatment of atherosclerotic cardiovascular disease (ASCVD) reduce a high proportion of recurrent events and mortality. However, significant gaps exist between guideline recommendations and usual clinical practice.

**Objectives:** Describe the state of the art, the roadblocks, and successful strategies to overcome them in ASCVD secondary prevention management.

**Methods:** A writing group reviewed guidelines and research papers and received inputs from an international committee composed of cardiovascular prevention and health systems experts about the article's structure, content, and draft. Finally, an external expert group reviewed the paper.

**Results:** Smoking cessation, physical activity, diet and weight management, antiplatelets, statins, beta-blockers, renin-angiotensin-aldosterone system inhibitors, and cardiac rehabilitation reduce events and mortality. Potential roadblocks may occur at the individual, healthcare provider, and health system levels and include lack of access to healthcare and medicines, clinical inertia, lack of primary care infrastructure or built environments that support preventive cardiovascular health behaviours. Possible solutions include improving health literacy, self-management strategies, national policies to improve lifestyle and access to secondary prevention medication (including fix-dose combination therapy), implementing rehabilitation programs, and incorporating digital health interventions. Digital tools are being examined in a range of settings from enhancing self-management, risk factor control, and cardiac rehab.

#### CORRESPONDING AUTHOR: Fernando Lanas

Universidad de La Frontera, Chile

lanastomas@gmail.com

#### **KEYWORDS:**

CVD; secondary prevention; fixed combination therapy; polypill; cardiac rehabilitation; influenza vaccination

#### TO CITE THIS ARTICLE:

Laranjo L, Lanas F, Sun MC, Chen DA, Hynes L, Imran TF, Kazi DS, Kengne AP, Komiyama M, Kuwabara M, Lim J, Perel P, Piñeiro DJ, Ponte-Negretti CI, Séverin T, Thompson DR, Tokgözoğlu L, Yan LL, Chow CK. World Heart Federation Roadmap for Secondary Prevention of Cardiovascular Disease: 2023 Update. *Global Heart*. 2024; 19(1): 8. DOI: https://doi.org/10.5334/ gh.1278 **Conclusions**: Effective strategies for secondary prevention management exist, but there are barriers to their implementation. WHF roadmaps can facilitate the development of a strategic plan to identify and implement local and national level approaches for improving secondary prevention.

Laranjo et al. Global Heart DOI: 10.5334/gh.1278

### A. INTRODUCTION

The World Heart Federation (WHF) Roadmaps aim to improve the implementation of evidencebased interventions to reduce cardiovascular disease (CVD) burden and assist with prioritization. They serve as models that can be locally customized or modified and incorporated into national non-communicable disease (NCD) action plans. The WHF Roadmap series covers a large range of cardiovascular conditions, risk factors, and prevention and management strategies [1–10], which have been developed by the relevant team of WHF experts from around the world. In line with the World Heart Vision 2030: Driving Policy Change, the WHF has taken the initiative to update its various Roadmaps with the goal of reducing cardiovascular mortality and incidence by 30% by 2030 [11].

CVD is currently the world's main killer, with 20.5 million people dying each year from CVDs, close to one third of all deaths worldwide [12]. Most of the CVD burden is due to atherosclerotic cardiovascular disease (ASCVD), as well as other important CVD manifestations such as heart failure and atrial fibrillation [13]. ASCVDs are the major causes of premature death, disability, and healthcare expenditure globally [14–17]. ASCVD includes coronary artery disease, cerebrovascular disease, peripheral artery disease, and atherosclerotic aortic disease. More than four out of five CVD deaths are due to heart attacks and strokes, and one third of these deaths occur prematurely in people under 70 years of age [14]. In addition, while CVD accounts for 23% of deaths across high-income countries, it causes more than 42% of deaths in low-and middle-income countries (LMIC) [18, 19].

#### WHF ROADMAP FOR SECONDARY PREVENTION OF CVD

The goal of the present update of the WHF Roadmap for Secondary Prevention of CVD (first published in 2015) [1] is to drive policy change for the reduction of cardiovascular morbidity and mortality in people with ASCVD, through a conceptual framework for the development of 'sustainable' and 'scalable' national policies and health systems approaches [20]. It also aims to incorporate the substantial new literature and guidelines since 2015, including the 2021 European Society of Cardiology (ESC) Guidelines on Cardiovascular Disease Prevention in Clinical Practice [21], the inclusion of single-pill combinations for hypertension on the World Health Organization Essential Medicines' list in 2019, of polypills in 2023 [22] and various advances in digital health [10, 23–25].

The aims of this Roadmap update are:

- (1) to describe new and existing strategies for secondary CVD prevention;
- (2) to identify the roadblocks to evidence-based and high-quality cardiovascular care for the prevention of CVD; and
- (3) to provide healthcare professionals and policymakers across the world with practical tools to improve cardiovascular healthcare, with consideration for the different contexts patients and health providers live in.

The development of this Roadmap followed an extensive literature review, with input from subject matter experts and researchers with broad representation from both within and external to the WHF. In addition, an online WHF member consultation survey was conducted in November and December 2022, using snowball sampling to include regional members as well as national representatives. The questionnaire was composed of three different sections: 1) sociodemographic questions about the survey respondents; 2) local availability, affordability, and acceptability of specific secondary prevention medications and lifestyle interventions, and existing secondary prevention policies; and 3) perspectives on specific roadblocks and solutions for secondary prevention implementation (identified in the previous version of this Roadmap). In total, 268 responses from 60 countries were collected (see respondent characteristics in Supplement 1).

There is substantial evidence to guide how ASCVD can be prevented and treated and a strong evidence base, including cost-effectiveness data, to support a focus on secondary prevention

implementation to reduce CVD burden [21, 26–28]. This is also described in multiple international guidelines [21, 29]. In this Roadmap, **secondary CVD prevention** refers to preventing heart attack and stroke through drug therapy and counseling for high-risk individuals—such as those with previous events or known atherosclerotic CVD [1]. Recent scientific discussions also consider secondary prevention for patients with subclinical atherosclerotic disease (i.e., atherosclerotic disease diagnosed through imaging [30, 31]). However, people who have already experienced a major cardiovascular event are at the highest risk of new episodes [21, 32] and they are easy to identify.

Appropriate secondary prevention medication (antiplatelet treatments [aspirin with or without P2Y12 receptor blockers], lipid lowering [statins with or without ezetimibe and other types of lipid lowering medication, e.g., PCSK9 monoclonal antibodies], angiotensin converting enzyme [ACE] inhibitors or angiotensin receptor blockers [ARB] and beta blockers), cardiac rehabilitation, and lifestyle modification (smoking cessation, physical activity, and healthy diet) can significantly reduce the incidence of repeat cardiovascular (CV) events and death (Box 1) [21, 33-35]. In recent years a range of novel medical strategies have been examined with respect to CVD secondary prevention including anticoagulants [36, 37], novel lipid modifying agents (ezetimibe, PCSK9 monoclonal antibodies, bempedoic acid and inclisiran), SGLT-2 inhibitors and GLP-1 agonists [38, 39]) and anti-inflammatory medicines (e.g., colchicine). A large body of evidence demonstrates chronic subclinical inflammation is a clear contributor to the pathogenesis of atherosclerosis [40-45]. In addition, the benefit of influenza vaccination has been demonstrated to reduce the cardiovascular events as a secondary prevention measure in recent randomized clinical trials [46-48]. The link between influenza season and increased CVD events has has been observed since the early 1900s. A self-controlled case-series study design describe a sixfold increased risk of myocardial infarction in the seven days after influenza infection [49]. The relationship between respiratory infections and CVD has gained more recognition since the emergence of SARS-CoV-2. Infections such as influenza, pneumococcal pneumonia, and COVID-19 are a contributing factor to major cardiovascular events and all-cause death [29, 50, 51].

#### Medication

Several medications are first-line therapies in ASCVD, having been shown to reduce the incidence of repeat cardiovascular (CV) events and death [21, 33, 34]:

- Antiplatelets: Aspirin is a foundation treatment for post-acute coronary syndrome and for long-term secondary prevention and supported by large-scale trial meta-analyses [68]. Dual antiplatelet therapy (DAPT), including aspirin and a P2Y<sub>12</sub> inhibitor, is indicated post ACS, with its duration depending on the individual patient's risk factors and the type of stent used during percutaneous coronary intervention (PCI). Current guidelines recommend treatment with DAPT for 6 to 12 months after PCI with a drug-eluting stent [69]. However, studies using older stents show that extending DAPT by >12 months after PCI lowers the risk of myocardial infarction (MI) but increases the risk of major bleeding [70]. Studies with second-generation drug-eluting stents suggest shorter-duration DAPT may offer a more favourable benefit/risk ratio in patients with a lower risk of ischemic events or higher risks of bleeding [71]. It is important to discuss the optimal duration of DAPT with the patient and relatives through shared decision making, considering the balance between ischemic/thrombotic risk versus the risk of bleeding.
- Lipid-lowering medication: Cholesterol-lowering statins are the mainstay and indicated in all ACS and secondary prevention guidelines [72–75]. Additionally, nonstatin therapy (ezetimibe, PCSK9 monoclonal antibodies, bempedoic acid and inclisiran) may have a role in contributing to achieve target goals for low-density lipoprotein cholesterol (LDL-C) in high-risk individuals.
- Beta-blockers are a first line cardioprotective agent for individuals the first year after a myocardial infarction [29]. They are particularly important to be continued in patients with reduced left ventricular function [76, 77].
- Blood pressure (BP) medication: Renin-angiotensin-aldosterone system (RAAS) inhibition of angiotensin-converting enzyme (ACE) inhibitors or angiotensin receptor blockers (ARB) is also first-line therapy post ACS [78]. Achieving lowered BP (e.g., systolic BP <120 mmHg compared to SBP <140 mmHg) with a combination of medicines has been shown to additionally reduce the risk of future CV events [79].</li>

Laranjo et al. Global Heart DOI: 10.5334/gh.1278

**Box 1** Summary of guidelinerecommended lifestyle and medication therapy for secondary CVD prevention.

#### Other medical treatments

- Anti-inflammatory treatments are an emerging class of therapeutics in CVD secondary prevention. There is some evidence that anti-inflammatory medications including low-cost colchicine reduces cardiovascular events in people with coronary artery disease [40]. Low-dose colchicine was recently approved by the US FDA for reducing inflammation to prevent CVD [80].
- The body of evidence provides strong support for the impact of influenza vaccination in reducing all-cause death, CV death, and other major CV events [81, 82], especially after acute coronary episodes [83]. Because of its benefits in chronic health conditions, many health authorities recommend annual influenza vaccination. Additionally, with more limited evidence, it is recommended the use of COVID-19 and pneumococcal vaccine [29].

#### **Cardiac rehabilitation**

Cardiac rehabilitation or secondary prevention programs usually describe a multifaceted program of support, exercise and education generally led by health professionals and provided either after an acute cardiovascular event or cardiac procedure. There is substantial evidence that such programs are effective at reducing events and all-cause mortality, being cost-effective [34, 84–88] and as such, cardiac rehabilitation is recommended by guidelines and routinely offered to patients early after an ACS event [87, 89]. Modern and digital ways of delivering cardiac rehabilitation are rapidly evolving to address implementation gaps and low adherence, as discussed later in this Roadmap.

#### Lifestyle

#### Smoking cessation

Smoking cessation is associated with a reduction of approximately one third in the risk of recurrent CVD in people who stop smoking at diagnosis [90]. Together with behavioural support, smoking cessation pharmacotherapies are the most effective strategy available to achieve smoking cessation, but more effort is needed to increase their use among cardiac patients [91]. Where available, smokers should be referred to a smoking cessation program post-MI. E-cigarettes are not recommended for smoking cessation [92], with evidence indicating they are harmful to health [93] and may contribute to cardiovascular problems [94–96].

#### Physical activity, diet and weight management

People with ASCVD (and without severe heart failure) should do at least 150 minutes a week of moderate-intensity aerobic physical activity or at least 75 minutes a week of vigorous-intensity aerobic physical activity, and muscle-strengthening activities at least twice per week, as well as aiming to reduce sedentary time by engaging in at least light activity through the day [21, 97].

Guidelines and the most recent meta-analysis evidence advise adopting a Mediterranean or similar diet [21, 98]. Such dietary patterns maintain low or healthy quanta of intake with respect to saturated fat, sodium and simple carbohydrates and are rich in whole fruit and vegetables, nuts, legumes and healthy fats (omega-3 fatty acids). Regarding alcohol, there are no safe recommended levels of alcohol consumption, and abstinence is recommended for secondary CVD prevention [99, 100].

Weight management is an important goal of good lifestyle management. Increased abdominal adiposity is associated with increased cardiovascular risk [101]. Lifestyle modifications (e.g., healthful nutrition, routine aerobic and resistance physical activity) can provide modest weight loss and long-term CV benefits, such as improvements in blood pressure and cholesterol [101]. In patients with severe obesity, bariatric surgery has been shown in observational studies to lower the risk of major adverse cardiovascular events and death, but further evidence from randomised controlled trials is needed to confirm these findings [102]. Emerging evidence also suggest GLP-1 receptor agonists for obesity [103].

Still, poor uptake and adherence to secondary prevention guidelines is common. Observational studies, medical record audits and surveys demonstrate that the proportion of individuals who receive and adhere to recommended secondary prevention care, including medicines and lifestyle modification, is low and inequitable [52, 53–61], particularly in LMIC [55, 62–64]. Control of underlying risk drivers, such as blood pressure, also remains poor worldwide, with known global inequities and worse rates of control in LMIC [65]. In addition, there are concerns that our rapidly changing climate and environment may drive even greater inequity in the receipt of secondary prevention care, which may lead to larger gaps in CVD burden [66, 67].

Laranjo et al. Global Heart DOI: 10.5334/gh.1278

#### **B. STARTING POINT: ROADBLOCKS TO SECONDARY PREVENTION**

There are large gaps between guidelines and practice in the prevention and treatment of CVD, particularly in LMICs [104, 105]. Roadblocks to implementation of CVD prevention are contextual, affected by geography, economic status of countries, health system organization, and sociocultural factors. In this section key barriers to secondary CVD prevention implementation are described at the following levels: individual; healthcare providers; and healthcare system and policy [106–108]. Additional important roadblocks also exist across multiple levels, such as structural bias leading to ethnicity and gender-related disparities [56].

#### 1. INDIVIDUAL-LEVEL ROADBLOCKS TO SECONDARY PREVENTION

At an individual level, non-adherence to lifestyle recommendations, cardiovascular medications and cardiac rehabilitation are key roadblocks to secondary CVD prevention [56], and these are highly influenced by socio-economic factors [109, 110].

Rates of **lifestyle behaviour change** in secondary CVD prevention remain low, with estimates six months post-event showing around half of the individuals persist in smoking, and 60% do not adhere to physical activity guidelines [55, 57, 111, 112]. Unhealthy lifestyles are difficult to change, and when changed, hard to maintain over time, with relapses common, especially in complex and chronic disease conditions requiring multiple behavioural changes, like ASCVD. The main barriers to lifestyle behaviour change include lack of support from family and friends, beliefs about lifestyle, competing demands, and mental health problems like depression and anxiety [113].

Patient **non-adherence to cardiovascular medications** remains a concern, despite growing research and efforts to mitigate this problem [55, 111, 112, 114–119], with self-reported non-adherence rates over the past 10 years remaining at approximately 25% for ACE inhibitors, 20% for statins and beta-blockers, and 10% for anti-platelets, with higher rates of non-adherence in LMIC countries [55, 111, 112]. Reasons for low adherence to medications include out-of-pocket costs of medications, forgetfulness, beliefs that medication is unnecessary or that it will cause side effects, inadequate risk perception, complexity of medication regimens with multiple drugs (frequently not properly understood by patients and families), low health literacy, self-efficacy and social support [120–123].

Individual-level roadblocks to participation in **cardiac rehabilitation** programs are welldocumented and include: out-of-pocket costs, language barriers, and difficulty accessing the cardiac rehabilitation centre (e.g., transportation, limited opening hours) [124, 125]. Results from the EUROASPIRE (European Action on Secondary and Primary Prevention by Intervention to Reduce Events) surveys indicate that of all patients who have been advised to attend cardiac rehab, 20–30% attend less than half of the sessions [55, 112].

For influenza vaccination, limitations to uptake are described as arising from complex behavioural attitudes including complacency, inconvenience, lack of confidence and calculation (individual and societal risk-benefit ratio). The lack of recommendation during medical visits also appears to contribute [126].

#### 2. THE HEALTHCARE-LEVEL ROADBLOCKS TO SECONDARY PREVENTION

i. Inequities in access to cardiovascular care and medicines

Access is a main roadblock at the healthcare level, and there remain inequities in access to all aspects of cardiovascular care, including low availability of evidence-based care in LMICs, uneven distribution of health care providers between urban and rural locations [17], and differential access to secondary CVD prevention medicines, with lower availability and affordability in LMICs [18, 127–129].

Cardiac rehabilitation also remains underutilized globally, particularly in female and older adult populations [130–134], and studies commonly report less than one-third of patients post myocardial infarction attend a secondary prevention program [135]. In many countries, barriers to cardiac rehab include a lack of capacity (resulting in waiting lists) or affordability issues.

In our WHF survey, respondents also report the low availability and affordability of programs to support physical activity, diet, smoking cessation, and psychosocial wellbeing as roadblocks (see supplementary material). Across regions, the availability and affordability of lifestyle intervention program were highest in Western Pacific and lowest in Africa. Our WHF survey also revealed that priority medications (aspirin, beta blockers, ACE inhibitors, statins) were generally available and/or affordable. Previous studies however have found significant proportions of patients are unable to afford the cost of secondary prevention medicines, especially the combined cost of multiple medicines that are indicated in secondary prevention [136].

#### ii. Clinical inertia

At the healthcare-level, there are known barriers in knowledge, attitudes, and behaviour of healthcare providers, including external barriers such as administrative burden and lack of time, leading to clinician inertia [137] and low implementation of secondary prevention guidelinedirected care [106, 138]. Research has suggested that clinical inertia, the lack of treatment initiation or intensification for patients not achieving evidence-based therapeutic goals, is an important contributor to poor clinical outcomes. Patient and clinician education, shared decision making and monitoring with electronic decision support systems could decrease clinical inertia. Some studies have examined GP attitudes identifying themes such as optimism that results will improve and caution relating to potential for adverse effects, as reasons for clinical inertia [139, 140].

#### iii. Limited availability of local evidence-based guidelines for CVD prevention

Secondary prevention implementation has been shown to be worse in low-income countries (LICs), and inversely correlated with country gross national incomes [141], highlighting the importance of localized guidelines (i.e., adapting international guidelines to local settings partnering with local key opinion leaders in implementation, based on acceptable minimum standards) [142, 143]. In our survey, 63% of respondents reported that localized guidelines were in place in their country. Across regions, such localized guidelines were most frequent in Western Pacific (95%), followed by Europe (88%) and South-East Asia (75%), the Americas (57%) and Africa (48%). There was a strong gradient across income groups: HICs: 90%; LICs: 44% (see also supplementary material).

#### 3. POLICY-LEVEL ROADBLOCKS TO SECONDARY PREVENTION

#### i. Lack of investment in primary care

Primary health care is the most inclusive, equitable, cost-effective, and efficient approach to enhance people's physical and mental health, as well as social well-being, and is key in secondary CVD prevention [144, 145]. Regular access to primary care is associated with better secondary prevention, including adherence to medication [58]. The COVID-19 pandemic has had a significant negative impact on primary healthcare around the globe and there have been recent calls to action for Governments to further invest in primary care [146, 147].

#### ii. Lack of supportive built-up urban environments

On the community level, rapid urbanization leading to environments with low walkability, increased urban air pollution, and not being supportive of physical activity and healthy eating are known barriers to healthy lifestyles [148]. The rising number of international fast-food outlets in both HIC and LMIC, as well as the unplanned and poorly managed urbanization, are

### **4. STRUCTURAL BIAS**

Structural bias refers to bias that is embedded within the structures and systems of society, such as institutions, policies, and practices, stemming from historical, cultural, and societal norms and values that have been established over time. Structural bias can perpetuate the effects of stereotypes and discrimination, leading to unequal opportunities and outcomes for individuals and groups, minorities. There is growing evidence of the role of structural racism and structural gender bias in health disparities [150, 151]. In secondary CVD prevention, there are well-documented ethnicity and gender disparities [152], and sparse evidence for LGBTQI+ (lesbian, gay, bisexual, transgender, queer, and intersex) people [153–156].

People of different ethnicities—including Black, Hispanic, American Indian, Asian, and others experience varying degrees of social disadvantage that puts these groups at increased risk of CVD and poor disease outcomes, including mortality [157]. In the United States, African-American patients are less likely to receive secondary prevention ASCVD treatment [152] and experience the highest mortality rates attributable to CVD and stroke, being more than twice as likely to die of CVD [158]. In the United Kingdom, ethnic disparities in access to cardiovascular care have also been well-documented [159–162].

Studies in both HIC and LMICs have shown that women with established CVD were significantly less likely than men to be referred to cardiac rehabilitation and less likely to receive BP-lowering medications, lipid-lowering medications, antiplatelets, or any CVD prevention medication [61, 152, 163–165]. Not only are women less likely to be referred to cardiac rehab, but they are also more likely to drop out [166], due to multiple factors, including pressure as the primary caretaker of the family, and the lack of financial resources and social support [167], and lack of program tailoring to their specific needs [168, 169].

# C. IMPLEMENTATION STRATEGIES FOR SECONDARY PREVENTION

Addressing the identified roadblocks for secondary CVD prevention is a global priority. The following sections describe key interventions and strategies at the individual level, healthcare level, and policy level to implement guideline-recommended secondary CVD prevention and improve outcomes.

# 1. INDIVIDUAL-LEVEL IMPLEMENTATION STRATEGIES FOR SECONDARY PREVENTION

#### i. Health literacy interventions

Health literacy is the degree to which individuals are able to access and process basic health information and services and thereby participate in health-related decisions [170]. Limited health literacy prevents people from developing the knowledge, skills, and confidence necessary to engage in their care. Poor health literacy is prevalent in patients with CVD and is associated with increased mortality and morbidity [171, 172]. A 2018 Scientific Statement from the American Heart Association highlights the need to develop healthcare systems that are accessible and for which health literacy is not an obstacle [122], with easily understandable health information materials, clear clinician communication, and improved access to language-appropriate services for culturally and linguistically diverse populations.

Health literacy interventions are key to improve health outcomes [173, 174]. Effective health literacy interventions include the 'teach-back' method (checking understanding by asking patients to state in their own words what they need to know or do about their health), methods to improve self-management and empowerment (e.g., encouraging questions; making action plans; helping patients remember how and when to take their medicine), and providing easy-to-understand education materials [175]. Patient education tools and decision aids are key in supporting shared decision making, particularly for complex preference-sensitive decisions, and have been shown to improve treatment adherence and health outcomes across multiple

chronic conditions [122, 176–178], with standard resources available to assess and ensure their quality [179, 180].

Laranjo et al. Global Heart DOI: 10.5334/gh.1278

The literature on health literacy interventions for secondary ASCVD prevention is sparse. A 2022 scoping review focusing on secondary prevention of coronary artery disease found that some effective interventions focused on building social support for health and using the 'teach-back' method to provide patient education [181], while highlighting a paucity of studies evaluating individual-level health literacy interventions to empower patients [181]. Future research should address this gap and focus on robust evaluations of health literacy interventions for secondary ASCVD prevention.

# ii. Supporting self-management (lifestyle behaviour change and medication adherence)

Self-management interventions aim to equip patients with skills to actively participate and take responsibility in the management of their chronic condition in order to function optimally [182]. Self-management interventions usually support with knowledge acquisition and a combination of the following: stimulation of independent sign/symptom monitoring, medication management, enhancing problem-solving and decision-making skills for medical treatment management, and changing their physical activity, dietary, and/or smoking behavior [182]. Psychotherapy and cognitive-behavioural interventions focusing on stress management can also be considered in addition to self-management support in ASCVD patients to improve CVD outcomes [19, 21, 183].

Self-management interventions for CVD prevention have different degrees of effectiveness depending on their characteristics. For example, static educational interventions like information booklets seem to be less effective in promoting behaviour change and medication adherence than interactive support with multiple contacts, such as via telephone calls and home visits [115, 184, 185]. Other facilitators of treatment adherence include educational involving both patients and caregivers, reasonably achievable treatment goals, and solutions tailored to addressing a patient's specific adherence barriers [56, 186]. Interventions applying principles of behavioural economics, such as nudge theory, are also showing promise in supporting behaviour change in patients with ASCVD [187–189].

Recent clinical and digital health innovations can be useful in facilitating self-management, by supporting lifestyle behaviour change and medication adherence, and will be further discussed in section 4.I. Fixed-dose combination (FDC) therapy for secondary CVD prevention also can improve medication adherence and clinical outcomes (see section below). There is also demonstrated success of FDC improving adherence and clinical outcomes in hypertension treatment [190], leading to the listing of four different anti-hypertensive combinations on the World Health Organization Essential Medicines List [22, 25].

# 2. HEALTHCARE PROVIDER AND SYSTEM-LEVEL INTERVENTIONS FOR SECONDARY PREVENTION

#### i. Strategies to improve secondary prevention in primary care and hospitals

Facilitating access to **primary health care** is key to improve health outcomes in secondary ASCVD prevention [144, 145, 191]. Evidence from systematic reviews shows that primary care interventions like regular planned recall of patients for appointments, electronic decision support interventions [192–194], structured monitoring of risk factors and prescribing, and patient education can be effective in increasing the proportions of patients within target levels for cholesterol control and blood pressure [195] and in reducing the risk of death [196, 197].

To maximise the impact of secondary prevention interventions, it is also key to optimise the hospital discharge process after an acute cardiovascular event. Implementing protocols and/or decision support interventions that encourage and systematize the prescription of secondary prevention medications, lifestyle recommendations, and referral to cardiac rehabilitation can increase the systematic uptake of secondary prevention. Such post-MI interventions can include utilising post-discharge care coordinators, and leveraging electronic health record systems (e.g., incorporating decision support in electronic health record [EHR] and making cardiac

rehabilitation referral the default option, i.e., from opt-in to opt-out option in the automated electronic health record) [198–200]. Additionally, offering all patients influenza vaccination after ACS before discharge or during cardiac rehabilitation (if not already vaccinated) [201] can have a beneficial effect. It is also important to further reduce barriers to cardiac rehabilitation, such as by including partners/caregivers to ensure optimal uptake and completion providing, providing different options and flexibility for attending the program (individual or group; location), reducing or eliminating out-of-pocket expenses for patients, and incorporating motivational incentives based on session attendance [87, 124, 125, 168, 169, 202–204].

#### ii. Interventions that strengthen secondary prevention services delivery

All health professionals need to be empowered with training, time and resources to provide compassionate and sustained support for behavioural modification, self-management, and medication adherence. In addition, universities and/or professional cardiovascular societies need to ensure the dissemination of evidence-based guidelines, developed by international bodies, for CVD prevention and management and the training of all healthcare providers, including primary healthcare clinicians. Alternate models of care, better integrating community and hospital, involving a multidisciplinary approach, and supporting community health workers and non-health workers, can be considered as strategies to promote secondary prevention. Evidence shows that regardless of the profession of the health worker, patient counselling is an effective strategy to improve medication adherence in secondary CVD prevention, suggesting the use of task-shifting may address barriers such as clinician lack of time and the global shortage of health workers [105].

Respondents to the WHF survey rated the training and education of healthcare professionals, the provision of audit and feedback solutions and the implementation of decision support systems as the most relevant solutions to improve the quality of service delivery. There was a slightly weaker consensus on sharing or shifting the roles of health care providers to non-physician health workers and on relying on opinion leaders (Figure 1).

#### 3. HEALTH POLICY-LEVEL INTERVENTIONS FOR SECONDARY PREVENTION

Health policy interventions are key to support strategies at the individual level and at the healthcare provider and system levels.

#### i. Access to secondary CVD prevention medication

Given the effectiveness of existing medications in secondary prevention, it is critical to guarantee their availability and accessibility. Full prescription coverage and generic medications have been proposed as strategies to improve medication adherence in secondary CVD prevention, but remain under-implemented worldwide [105]. Reducing co-payments has been associated with improvement in adherence [205–212], while evidence of impact on health outcomes is still limited [213, 214].

In that regard, respondents to our WHF survey rated policy solutions that would 'promote the use of good quality, safe and inexpensive generic medications,' 'ensure that priority interventions are available at the primary care or community level,' and 'ensure that priority interventions are available at secondary care level' as particularly relevant (Figure 1).

#### ii. National policies for secondary CVD prevention

One way to rapidly implement secondary prevention strategies at the national level is through national health policy interventions. For example, in Japan, the Stroke and Cardiovascular Disease Control Act was enacted in 2019, and the National Plan for Promotion of Measures Against Cerebrovascular and Cardiovascular basis on the law were released and are being implemented. It is important to address the prevention of cardiovascular disease as a national policy [215].

#### iii. Enabling fiscal policies

Even though fiscal policies like health taxes (levied on tobacco products, alcoholic and sugarsweetened beverages, and polluting fuels) could play a role in boosting revenue while also supporting better health, they seem to be under-implemented across the world [216–222].

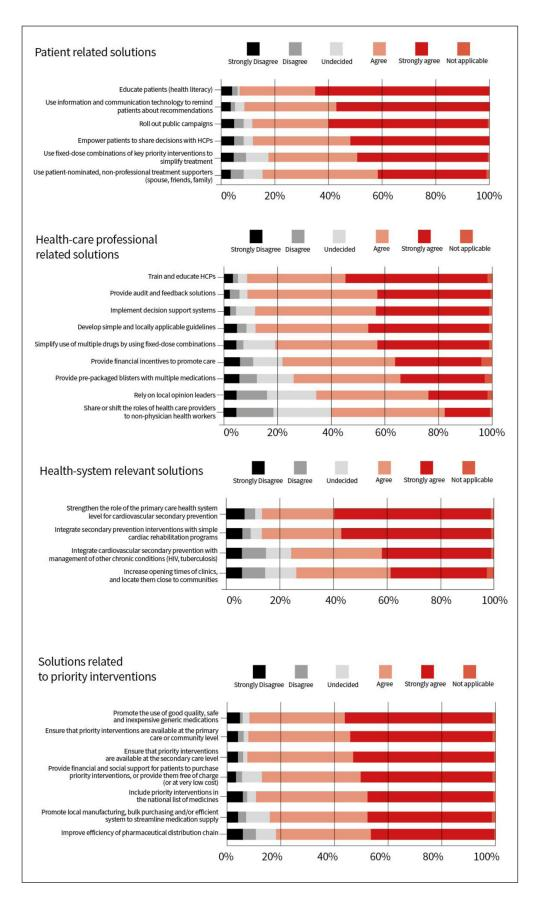


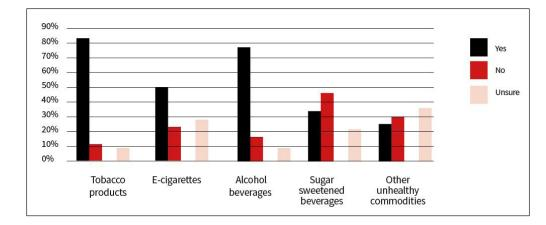
Figure 1 Possible solutions to enable secondary prevention -Responses to the WHF survey on which of the solutions was relevant to their setting.

This is also reflected in our WHF survey results, which found 81% of respondents were aware of taxes in their region/country for tobacco products, 76% for alcoholic beverages, a figure that reached only 49% for e-cigarettes, 33% for sugar sweetened beverages, and 25% for other unhealthy commodities (Figure 2). A 2022 systematic review and meta-analysis on food taxes and subsidies worldwide found 'conclusive evidence that fruit and vegetable subsidies to populations with low income were associated with increased sales, whereas food taxes were associated with higher prices and reduced sales' [218]. There is thus a need to sensitize

10

Global Heart DOI: 10.5334/gh.1278

Laranjo et al.



policymakers on the relevance of fiscal policies to promote healthier purchases [219–222]. Further research is needed to investigate the implications of food taxes and subsidies, based on country specificities, for food consumption, diet quality, and health outcomes at population level [218].

#### iv. Healthy settings/environments

With the view to reduce CVD risk factors and to reinforce secondary prevention of CVD within the community, there is a need to strengthen community action for public health policies to provide incentives for healthy behaviours with the goal to achieve improved health outcomes. Public health education and regulations are needed to further reduce smoking rates globally. There is also a need to implement health-promoting food courts and supermarkets in close proximity to people and to support urban planning for optimization of the air quality [223] and to create the required environment for the promotion of regular physical activity, as a strategy for secondary prevention of CVD. Another public health strategy is for the health sector to collaborate with governments and businesses to reduce advertising for unhealthy foods and goods, such as sugar-sweetened beverages [224–226].

#### 4. RECENT IMPLEMENTATION STRATEGIES FOR SECONDARY PREVENTION

#### i. Digital health for secondary prevention and cardiac rehabilitation

#### a. Digital health to support long-term risk factor management

Digital health is the use of information and communication technologies (e.g., computers, websites) in health and healthcare, and it encompasses the concept of mobile health, which refers more specifically to the use of mobile technologies (e.g., text messaging, smartphone apps, wearables) [227, 228]. Digitally enabled models of care vary with respect to the degree of clinician support and degree of integration into usual clinical care pathways [229]. Digital health interventions can be targeted at the patient, health care provider or the health system more broadly [230].

#### b. Digital health interventions for patients with ASCVD

Recent meta-analyses show promising results of digital health secondary prevention interventions overall, with significant improvements in LDL cholesterol, systolic blood pressure, rehospitalisation, reoccurrence and mortality [229, 231]. Meta-analyses focusing on mobile health for patients after a coronary event also find significant improvements in exercise capacity, physical activity, adherence to medication, and quality of life [232, 233].

Specific landmark randomised controlled trials also demonstrate the effectiveness of mobile phone text-messaging interventions in improving cardiovascular risk factors (e.g., LDL cholesterol, systolic blood pressure, body mass index, lifestyle behaviours) in patients with coronary heart disease [234, 235] living in the community post discharge from hospitals after a CV event. There is also data to support the cost-effectiveness of text message-based secondary prevention of CVD. Another trial tested the use of a wearable fitness tracker in a behavioural economics intervention for patients with ischemic heart disease, showing significant improvements in physical activity [188].

11

**Figure 2** Answers to the question: "In Your country, do you have excise taxes for:...".

Enablers for digital health intervention use for chronic disease management have been identified in a systematic review focusing on LMIC and include: designs incorporating behavioural science, personalization of content, emphasis on human interactivity, and involvement of end-users in the design and development, taking into account their perspectives and needs (co-design) [236]. Other studies have shown that personalisation of the content and features of mobile health interventions for lifestyle behaviour change are associated with higher effectiveness [237, 238].

Limitations include lack of interoperability which remains a barrier to integration and effective communication and data transfer between these different types of interventions, such as between patient digital interventions and electronic health records, and even between different electronic health records (e.g., between primary and secondary care) [239]. Research gaps include uncertainty about which specific elements of digital health technologies, and in what combination, work for specific populations [240].

One emerging area of research is the use of conversational artificial intelligence (AI) to support and engage patients in lifestyle behaviour change and self-management. Preliminary research suggests conversational AI may be able to support patients by providing CVD prevention information [241] and answering hypertension-related queries [242] but randomised controlled trials are needed to robustly evaluate their efficacy, as well as thorough assessments of their acceptability, trustworthiness and potential safety concerns [243].

#### c. Digital health interventions for healthcare providers in secondary CVD prevention

The most common interventions for healthcare providers in secondary CVD prevention are clinical decision-support systems (CDSSs), usually incorporated within the Electronic Health Record (EHR). CDSSs assist healthcare providers in implementing clinical guidelines at the point of care, using patient data to provide tailored evidence-based recommendations (e.g., reminders for overdue CVD preventive services including screening for CVD risk factors; alerts when indicators are not at goal; recommendations for intensification of treatment) [244, 245]. CDSSs have been shown to be effective in improving clinician practices related to screening and other preventive care services, clinical tests, and treatments in CVD prevention but most studies are in primary prevention and evidence of impact on health outcomes is lacking [246–248]. Recent trials are now incorporating principles of behavioural economics into CDSSs [187, 249], with promising effects of electronic nudges delivered to clinicians and patients [189]. Cluster randomised clinical trials in primary care suggest electronic decision support tools have improved cardiovascular risk assessment but not prescription of cardiovascular prevention medicines [250].

The evidence on the effectiveness of mobile health interventions for healthcare providers in secondary CVD prevention is sparser. A cluster randomised controlled trial in rural China showed that a primary care-based mobile health intervention, integrating provider-centered (mobile app) and patient-facing technology (daily voice messages) was effective in reducing blood pressure and improving stroke secondary prevention [251]. In another trial in Tibet, China, and India, a decision-support app for community health workers to promote primary and secondary CVD prevention was found effective at increasing the use of anti-hypertensive medication and aspirin and improving systolic blood pressure [252]. In Australia, a trial assessing electronic decision-support for CVD prevention (primary and secondary), found improvements in risk factor measurements but no significant differences in recommended prescriptions for the high-risk cohort, though a more recent study from the U.S. suggests physician directed reminders improve prescription of statins [250, 253].

#### d. Digital cardiac rehabilitation

Digital health technologies are increasingly being used to deliver cardiac rehabilitation in a more flexible manner [34, 86, 89]. Digital cardiac rehabilitation (also named home-based telerehabilitation, virtual, remote, ehealth or telehealth cardiac rehabilitation) involves the use of information and communication technologies to deliver cardiac rehabilitation remotely, outside of traditional cardiac rehabilitation centres [254, 255]. Studies of digital cardiac rehabilitation have used phone calls, text messaging, the Internet, smartphone apps, virtual reality, and wearable and wireless monitoring devices to deliver patient education, behavioural change support, remote exercise supervision, risk factor management, and psychosocial support [256, 257].

There is accumulating evidence that digital and hybrid cardiac rehabilitation models can have similar safety and efficacy to traditional in-person centre-based cardiac rehabilitation, particularly in low- and moderate-risk patients, and might lead to higher adherence [34, 89, 258-260]. However, real-world implementation evaluations of digital cardiac rehabilitation remain sparse [261], though increased implementation occurred during the COVID-19 pandemic [262, 263]. In addition, reimbursement for digital cardiac rehabilitation by government or insurance companies remains scant, raising questions of sustainability and patient access [264].

When deciding which model to recommend, it is important to consider potential predictors of non-participation in digital cardiac rehabilitation, such as higher age, lower digital literacy and lower educational level [265]. Other factors include patient reported barriers to adherence to digital cardiac rehabilitation, like lack of interaction and social support, long duration of education sessions, and technology issues [266]. Ultimately, the choice of digital versus traditional centre-based cardiac rehabilitation can reflect local availability and consider the preference of the individual patient, as part of a shared decision-making process. Further research is needed to understand which technologies work best, for which participants, and in what contexts, as well as their effects on outcomes in diverse populations [89].

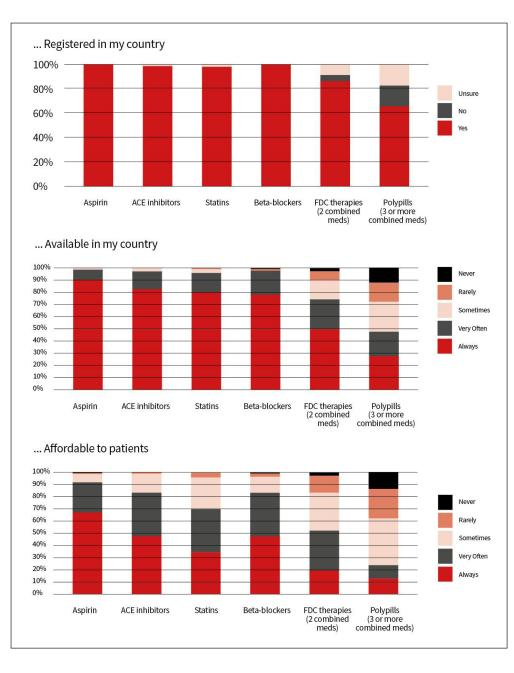
#### ii. Fixed-dose combination therapy

Fixed-dose combination therapies are medications that combine multiple active pharmaceutical ingredients. Fixed-dose combination therapy can simplify a patient's therapeutic scheme by reducing the number of tablets needed per day, thereby promoting medication adherence [267]. This approach was also successful in hypertension treatment [190], leading to the listing of four different anti-hypertensive combinations on the World Health Organization Essential Medicines List [22, 25]. Randomised controlled trials evaluating the use of fixed-dose combination therapy in secondary CVD prevention have shown improvements in medication adherence and risk factor control [268-271]. Recently fixed-dose combination therapy for secondary CVD prevention also resulted in lowering risk of major adverse cardiovascular events. The SECURE trial of 2499 patients randomized to the polypill strategy, with a polypill containing aspirin, ramipril, and atorvastatin, or usual care within 6 months after myocardial infarction resulted in a significantly lower risk of major adverse cardiovascular events than usual care (hazard ratio 0.76; 95% CI 0.60 to 0.96; p = 0.02) [272]. Given the accumulated evidence showing the benefits of fixed-dose combination therapy it is important to improve its availability and access worldwide, particularly in LMIC, where the biggest gaps are seen [25, 273]. Survey results for fixed-dose combination (FDC) medicines and the polypill in terms of their registration, availability, and affordability were mixed, with the greatest barriers in LICs (Figure 3). One important milestone for the successful dissemination of fixed-dose therapies in secondary ASCVD prevention is their inclusion in the WHO Model List of Essential Medicines in 2023, after the addition of anti-hypertensive fixed-dose combinations to the List in 2019 [274].

#### D. COST-EFFECTIVENESS OF SCALING UP SECONDARY PREVENTION

Careful evaluation of the cost-effectiveness of preventative interventions, individually and in combination, can help motivate the investments necessary to scale up effective programs. In general high-quality evaluations will systematically include all costs and benefits of the intervention, including the cost of the intervention (e.g., the cost of the therapy), programmatic costs (e.g., costs of finding eligible patients and initiating the therapy or supporting adherence), downstream savings and health benefits from averted cardiovascular events, and any increased costs related to adverse events [275].

Cost-effectiveness analyses must be contextualized because of differences in disease burden, health care delivery, and costs; so that results may not be directly generalizable among health systems [276]. Each health system must identify its own 'cost-effectiveness threshold' in order to determine how much expenditure per incremental life-year—or quality-adjusted life year—would be considered reasonable. Finally, in addition to cost-effectiveness, which is a measure of the efficiency of the intervention, policy-makers must also consider two other related but different issues related to the adoption of cardiovascular prevention strategies: the total effect on population health, including the effect on health equity, and the budget impact (i.e., the effect on total healthcare spending [277]).



Novel, high-cost medications, such as self-injectable monoclonal antibodies against PCSK9 enzyme, may be clinically beneficial [276, 278] but may not meet traditional cost-effectiveness thresholds in many countries without substantial price discounts [279]. On the other hand, analyses have shown that the adoption of generic statin formulations in eligible individuals is likely cost-saving, that is, the therapies more than pay for themselves in the long run due to savings that result from averted events [280, 281]. The economic value of other medical interventions, such as blood pressure medications, varies with the uptake and cost of generic formulations, but blood pressure control in populations at risk of recurrent events, particularly stroke, is typically cost-effective.

The most impactful analyses must also examine novel delivery interventions that may help scale-up prevention efforts, improve adherence, or both. For instance, an evaluation of barbershop-based pharmacist-led intervention to improve blood pressure control in a higherrisk population in the USA suggested that the program was likely to be cost-effective at scale [282]. Another prevention strategy that is gaining traction is the use of a polypill containing a fixed-dose combination of secondary prevention medications, with several analyses suggesting that the adoption of the polypill would be very cost-effective across a wide range of health systems; nevertheless, meaningful health impact would require simultaneous investments in the primary care infrastructure to increase uptake of cardiovascular prevention [283–285]. There is also some emerging data on the cost-effectiveness of digital health interventions [286, 287]. Figure 3 Perceptions with respect to availability and affordability of secondary prevention medicines.

# **E. CONCLUSION**

In summary, improving secondary prevention is critical to reducing cardiovascular morbidity and mortality. Further comparative effectiveness research on interventions to address disparities in CVD secondary prevention is needed to evaluate potential strategies to close existing gaps [288].

National and local roadblocks and strategies to overcome them should be addressed by Cardiology Societies and Foundations, professional experts, together with consumers and Health Authorities together. The 2015 World Heart Federation Roadmap for Secondary Prevention of Cardiovascular Disease, this new version and the WHF Roundtables can support this process. Critical elements are guidelines adapted to national conditions, available and affordable lifestyle interventions and secondary prevention medication, support to the health care provider team, making adherence to prescription a central part of patient care, increasing evidence of the effectiveness of digital health, and fixed-dose combination therapy.

## **F. CASE STUDIES**

#### DATA-DRIVEN IDENTIFICATION OF DISPARITIES IN THE SECONDARY PREVENTION OF CARDIOVASCULAR DISEASE IN RURAL SOUTH AFRICA [289]

Secondary prevention is vital for reducing repeated cardiovascular events, and controlling cardiovascular risk factors is critical. This south-African study sought to evaluate disparities in the management of cardiovascular disease in rural communities by determining the frequency of CVD and how it is managed in the rural community of the Agincourt Health and Demographic Surveillance System (HDSS) site in the Mpumalanha province. The CVD population was more likely to be female, older, with a higher BMI, greater waist circumference, and higher total cholesterol.

Self-reported stroke, myocardial infarction, or a diagnosis of angina pectoris using the Rose criteria were used to characterize cardiovascular illness [290].

Out of 5,890 eligible participants, 592 had self-reported CVD. Angina was recorded in 77.0% of the individuals, stroke in 25.2%, and myocardial infarction in 3.7%. In the stroke group, 65.8% were being treated, and in the group with a previous myocardial infarction, 86.4% were under treatment. In total, 24% of patients with CVD were receiving treatment.

Overall, more than 57% of the patients with CVD had only two or fewer risk factors controlled and less than 5% had all five risk factors under control. When the number of risk factors controlled was broken down by sex, 55.8% of the male patients and 34.2% of the female subjects had three or more risk factors under control. In comparison, 13.0% of men and 28.3% of women had only one risk factor under control.

#### OUTCOMES

This study shows that secondary prevention of CVD is currently not optimally managed especially considering the need to control all cardiovascular risk factors. It also sheds light on notable differences in how CVD is managed in rural South Africa. Women and people with lower incomes and educational levels had a reduced likelihood of receiving appropriate management. The treatment of hypertension, a prominent risk factor for CVD, was also shown to have large gaps. The study emphasizes the requirement for focused interventions to enhance CVD management in rural South Africa, especially among vulnerable groups. According to the study, efforts to enhance secondary prevention should concentrate on women, individuals from lower socioeconomic backgrounds, and people who have disabilities.

# EQUITABLE ACCESS TO MEDICATION IMPROVES 1-YEAR SURVIVAL AFTER ACUTE MYOCARDIAL INFARCTION [291] (CHILE)

In an effort to increase equitable access to high-quality medical care for a number of priority health conditions, including acute myocardial infarction, Chile adopted a universal system of health guarantees in 2005, called AUGE.

A practice guideline for the management of MI was created as part of this program with the aim of optimizing diagnosis, treatment, and rehabilitation. One of the guidelines' recommendations was to initiate secondary preventative medication therapy before hospital discharge (aspirin, beta-blockers and statins, as well as ACE inhibitors or ARBs if relevant).

#### **OUTCOMES**

A study compared one-year survival of MI patients enrolled in the pre-AUGE period and in the post-AUGE period. Overall one-year case fatality decreased from 9.3% in the pre-AUGE period, to 6.4% in the post-AUGE period. One of the main findings of this study was the significant increase in in-hospital and discharge medication in the post-AUGE period, in particular with regard to statins (40% vs. 89.9%). In addition, in the post-AUGE period, the rates of medication at hospital discharge and after one year of follow-up were highly similar: 90% versus 95% for aspirin, 70% versus 71% for beta-blockers; 89% versus 87% for statins and 72% versus 71% for ACE inhibitors and ARBs. Although causal inference is typically not possible from pre-/post- comparisons, these findings suggest that this intervention is associated with increased uptake of and adherence to cardioprotective drugs, which is expected to result in improved survival. This stability suggests that the early initiation of cardioprotective drugs and adequate access to medication benefits adherence, with a positive outcome on survival.

In conclusion, the implementation of AUGE in Chile has contributed to improved treatment of MI in public hospitals, thus increasing one-year survival. Better access to care, improved care, improved adherence to clinical guidelines by medical professionals and improved patient adherence to medication have all contributed to this positive outcome.

#### IMPLEMENTING A PRIMARY CARE-BASED INTEGRATED MOBILE HEALTH INTERVENTION FOR STROKE MANAGEMENT IN RURAL CHINA [292]

Stroke is a major public health issue in China, particularly in rural areas where access to treatment is restricted. The SINEMA trial sought to assess the efficacy of a primary care-based integrated mobile health intervention for the secondary prevention of stroke in rural China.

In this program, 50 villages were randomly assigned (1:1) to either the intervention or control group (usual care). Doctors practicing in villages that belonged to the intervention group received training, carried out monthly follow-up visits supported by an Android-based mobile application, and received performance-based payments. Participants also received automated daily voice messages in addition to monthly medical visits. To assess the effectiveness of this program, the primary outcome was the 12 months change in systolic blood pressure. Secondary outcomes included diastolic BP, health-related quality of life, level of physical activity, self-reported medication adherence (antiplatelet, statin, and antihypertensive), and performance in 'timed up and go' test. Overall, 611 intervention and 615 control patients were monitored for a year across all villages.

After this follow-up period, a significant reduction in systolic BP was observed in the intervention group as compared with the control group, with an adjusted mean difference: -2.8 mmHg. In addition, improvements were observed in 6 out of 7 secondary outcomes (diastolic BP reduction, health-related quality of life, level of physical activity, statin and antihypertensive medications adherence, and performance in 'timed up and go' test). Furthermore, reductions in all exploratory outcomes, including stroke recurrence (4.4% versus 9.3%; risk ratio; risk difference, hospitalization, and death), were observed.

The implementation of a robust primary care-based integrated mobile health intervention helped improve stroke management in rural China. When compared to the control group, the intervention group adhered to secondary prevention strategies such as blood pressure control, cholesterol management, and antiplatelet therapy at a much greater rate. Recurrent stroke and all-cause death were also considerably reduced in the intervention group. This program results could guide further initiatives in China and in other low- and middle-income nations dealing with similar stroke management challenges.

#### IMPROVING ADHERENCE TO CARDIAC REHABILITATION [293] (US)

A large body of literature supports the use of CR after an acute MI. Despite these known benefits, only 14% to 30% of eligible patients participate in cardiac rehabilitation, because of difficulty in attending and low referral rates, among others. In addition, participation in CR appears to have declined further during the pandemic [294].

In this program/study, some enrolees used a mobile technology application to support their participation in cardiac rehabilitation. This application (wellframe.com) featured an interactive daily checklist of written- and video-based educational and support materials as well as two-way messaging between the patients and the cardiac rehabilitation program staff.

Tailored educational material was provided (i.e., smoking cessation materials for patients who smoke or recently quit smoking; the importance of weight change for overweight or obese patients, etc.).

The staff monitored each patient's progress on a daily basis through a real-time webbased dashboard. This allowed health care professionals to answer questions; monitor whether the patient had opened the material sent via the Wellframe application; monitor physical activity via the application; and provide support and encouragement.

At the end of the program, those in the mobile technology cardiac rehabilitation group had attended a higher number of prescribed sessions (mean 28 versus 22), were 1.6 times more likely to complete the program, and had a slightly greater weight loss (pounds); other outcomes were similar between the groups. In total, the percentage of completion was 68.4% for the standard cardiac rehabilitation group and 80.2% for the mobile technology group, showing that the use of mobile technology can play a positive role in improving adherence to cardiac rehabilitation and number of attended sessions.

# IMPLEMENTING A POLYPILL STRATEGY IN OLDER PATIENTS FOR SECONDARY PREVENTION [272] (EUROPE)

Even though effective pharmacotherapy for secondary prevention exists, the incidence of recurrent ischemic events remains high. Because of treatment complexity, polypharmacy, treatment of asymptomatic conditions, coexisting illness and age, patients tend to fail to adhere to their medication, and such a lack of adherence to medication tends to lead to poorer outcomes.

Between 2016 and 2019, a randomized controlled trial was conducted in 113 centres across 7 European countries (Spain, Italy, France, Germany, Poland, the Czech Republic and Hungary). It included 2499 patients over age >=75 or >=65 plus one cardiovascular risk factor who had myocardial infarction in the past six months. Patients were randomly assigned to either a polypill strategy (aspirin 100mg, atorvastatin 20 to 40mg, ramipril 2.5, 5, or 10mg) or usual care as per European Society of Cardiology guidelines.

The primary outcome was a composite of cardiovascular death, nonfatal MI, stroke, or urgent revascularization. Treatment adherence at two years and treatment satisfaction were also investigated as secondary outcomes.

Regarding primary outcome, the median follow up was three years. The study found that the risk for primary outcome was significantly lower in the polypill group (9.5%) versus the usual care group (12.7%). Adverse events were similar across groups.

In addition, after two years, self-reported medication use was higher in the polypill group than in the usual-care group (74.1% vs. 63.2%). Similarly, treatment satisfaction was higher in the polypill group (74.4% vs. 67.8% for the usual-care group).

This study highlights the benefits of the polypill strategy for secondary prevention in older patients.

# **ADDITIONAL FILE**

The additional file for this article can be found as follows:

• **Supplementary material.** Supplementary summary of WHF member survey. DOI: https://doi.org/10.5334/gh.1278.s1

### **ACKNOWLEDGEMENTS**

The authors thank the World Heart Federation members and partners who provided feedback throughout the Roadmap development. The authors would also like to thank João Morais, Prem Pais, José Rocha Faria Neto, Alberico Catapano, Nathan Wong, for providing excellent comments on the paper.

We also recognize Sanofi whose sponsorship of the WHF Roadmap for the Secondary Prevention of CVD—an Update made this important publication possible. It should be mentioned that the content is the sole remit of the co-authors.

## **COMPETING INTERESTS**

Fernando Lanas has received speaker honoraria and has served as an advisory board member for Pfizer, Novartis, Bayer, BMS, Boehringer, Astrazeneca, Novo Nordisk. Lale Tokgözoğlu has received honoraria or has been part of advisory boards from Abbott, Amgen, AstraZeneca, Bayer, Daiichi Sankyo, Eli Lilly, MSD, Novartis, Novo Nordisk Pfizer, Recordati, and Sanofi.

#### **AUTHOR CONTRIBUTIONS**

Fernando Lanas and Clara Chow are co-Chairs of the 2023 Roadmap update.

Liliana Laranjo and Fernand Lanas are equal first author.

# **AUTHOR AFFILIATIONS**

Liliana Laranjo 🕩 orcid.org/0000-0003-1020-3402 Westmead Applied Research Centre, University of Sydney, Sydney, Australia Fernando Lanas 🕩 orcid.org/0000-0003-3595-9759 Universidad de La Frontera, Chile Marie Chan Sun 🕩 orcid.org/0000-0002-7504-8995 Department of Medicine, University of Mauritius, Réduit, Mauritius **Deborah Anne Chen** The Heart Foundation of Jamaica, Kingston, Jamaica Lisa Hynes 💿 orcid.org/0000-0003-0419-2188 Croí, the West of Ireland Cardiac & Stroke Foundation, Galway, Ireland Tasnim F. Imran () orcid.org/0000-0003-2089-8244 Department of Medicine, Division of Cardiology, Warren Alpert Medical School of Brown University, Providence VA Medical Center, Lifespan Cardiovascular Institute, Providence, US Dhruv S. Kazi 🕩 orcid.org/0000-0002-9510-2979 Department of Medicine (Cardiology), Beth Israel Deaconess Medical Center and Harvard Medical School, Boston, US Andre Pascal Kengne 🕩 orcid.org/0000-0002-5183-131X Non-Communicable Diseases Research Unit, South African Medical Research Council, Cape Town, South Africa Maki Komiyama 🕩 orcid.org/0000-0002-8827-3315 Clinical Research Institute, National Hospital Organization Kyoto Medical Center, Kyoto, Japan Masanari Kuwabara 🕩 orcid.org/0000-0002-6601-4347 Department of Cardiology, Toranomon Hospital, Tokyo, Japan Jeremy Lim D orcid.org/0000-0002-6424-2696 Global Health Dpt, National University of Singapore Saw Swee Hock School of Public Health, Singapore **Pablo Perel b** orcid.org/0000-0002-2342-301X Non Communicable Disease Epidemiology, London School of Hygiene & Tropical Medicine and World Heart Federation, London, UK Daniel José Piñeiro 🕩 orcid.org/0000-0002-0126-8194 Universidad de Buenos Aires (UBA), Buenos Aires, Argentina Carlos I. Ponte-Negretti 🕩 orcid.org/0000-0003-4864-1088 Cardiometabolic Prevention Unit, Instituto Médico La Floresta, Caracas, Venezuela Tania Séverin 🕩 orcid.org/0000-0002-9414-2389

World Heart Federation, Switzerland

#### David R. Thompson 🕩 orcid.org/0000-0001-1324-6307

School of Nursing and Midwifery, Queen's University Belfast, United Kingdom; European Association of Preventive Cardiology, Sophia Antipolis, UK

Lale Tokgözoğlu D orcid.org/0000-0001-6441-3339 Department of Cardiology, Hacettepe University, Ankara, Turkey

**Lijing L. Yan** Dorcid.org/0000-0002-3029-0462 Global Health Research Center, Duke Kunshan University, China

Clara K. Chow (D) orcid.org/0000-0003-4693-0038

Faculty of Medicina and Health, Westmead Applied Research Centre, University of Sydney, Australia

## REFERENCES

- 1. **Perel P, Avezum A, Huffman M,** et al. Reducing Premature Cardiovascular Morbidity and Mortality in People With Atherosclerotic Vascular Disease: The World Heart Federation Roadmap for Secondary Prevention of Cardiovascular Disease. *Glob Heart*. 2015; 10(2): 99–110. DOI: https://doi.org/10.1016/j.gheart.2015.04.003
- Grainger Gasser A, Welch C, Arora M, et al. Reducing Cardiovascular Mortality Through Tobacco Control: A World Heart Federation Roadmap. *Glob Heart*. 2015; 10(2): 123–133. DOI: https://doi. org/10.1016/j.gheart.2015.04.007
- 3. Jeemon P, Séverin T, Amodeo C, et al. World Heart Federation Roadmap for Hypertension—A 2021 Update. *Glob Heart*. 2021; 16(1): 63. DOI: https://doi.org/10.5334/gh.1066
- 4. Ray KK, Ference BA, Séverin T, et al. World Heart Federation Cholesterol Roadmap 2022. *Glob Heart*. 2022; 17(1): 75. DOI: https://doi.org/10.5334/gh.1154
- Freedman B, Hindricks G, Banerjee A, et al. World Heart Federation Roadmap on Atrial Fibrillation—A 2020 Update. *Glob Heart*. 2021; 16(1): 41. DOI: https://doi.org/10.5334/gh.1023
- Palafox B, Mocumbi AO, Kumar RK, et al. The WHF Roadmap for Reducing CV Morbidity and Mortality Through Prevention and Control of RHD. *Glob Heart*. 2017; 12(1): 47–62. DOI: https://doi. org/10.1016/j.gheart.2016.12.001
- Mitchell S, Malanda B, Damasceno A, et al. A Roadmap on the Prevention of Cardiovascular Disease Among People Living With Diabetes. *Glob Heart*. 2019; 14(3): 215–240. DOI: https://doi.org/10.1016/j. gheart.2019.07.009
- 8. **Ferreira JP, Kraus S, Mitchell S,** et al. World Heart Federation Roadmap for Heart Failure. *Glob Heart*. 2019; 14(3): 197–214. DOI: https://doi.org/10.1016/j.gheart.2019.07.004
- 9. Echeverría LE, Marcus R, Novick G, et al. WHF IASC Roadmap on Chagas Disease. *Glob Heart*. 2020; 15(1): 26. DOI: https://doi.org/10.5334/gh.484
- 10. **Tromp J, Jindal D, Redfern J,** et al. World Heart Federation Roadmap for Digital Health in Cardiology. *Glob Heart*. 2022; 17(1): 61. DOI: https://doi.org/10.5334/gh.1141
- 11. The World Heart Federation, Severin T, Champagne B, et al. World Heart Vision 2030: Driving Policy Change. Geneva, Switzerland; 2022.
- 12. **World Heart Federation.** *World Heart Report 2023: Confronting the World's Number One Killer.* Geneva, Switzerland; 2023.
- Lindstrom M, DeCleene N, Dorsey H, et al. Global Burden of Cardiovascular Diseases and Risks Collaboration, 1990–2021. J Am Coll Cardiol. 2022; 80(25): 2372–2425. DOI: https://doi.org/10.1016/j. jacc.2022.11.001
- 14. **World Health Organization.** Cardiovascular diseases (CVDs); Key facts. https://www.who.int/news-room/fact-sheets/detail/cardiovascular-diseases-(cvds). Published 2021. Accessed January 10, 2023.
- 15. Roth GA, Mensah GA, Johnson CO, et al. Global Burden of Cardiovascular Diseases and Risk Factors, 1990–2019: Update From the GBD 2019 Study. J Am Coll Cardiol. 2020; 76(25): 2982–3021. DOI: https://doi.org/10.1016/j.jacc.2020.11.010
- 16. Mendis S, Puska P, Norrving B, World Health Organization, World Heart Federation, et al. Global Atlas on Cardiovascular Disease Prevention and Control; 2011.
- 17. **Goff DC, Jr., Khan SS, Lloyd-Jones D,** et al. Bending the Curve in Cardiovascular Disease Mortality: Bethesda + 40 and Beyond. *Circulation*. 2021; 143(8): 837–851. DOI: https://doi.org/10.1161/ CIRCULATIONAHA.120.046501
- Ponte-Negretti CI, Wyss FS, Piskorz D, et al. Considerations and Guidance for the Structure, Organisation, and Operation of Cardiometabolic Prevention Units: A Consensus Statement of the Inter-American Society of Cardiology. *Glob Heart*. 2021; 16(1): 27. DOI: https://doi.org/10.5334/ gh.960
- Blumenthal JA, Sherwood A, Smith PJ, et al. Enhancing Cardiac Rehabilitation with Stress Management Training: A Randomized, Clinical Efficacy Trial. *Circulation*. 2016; 133(14): 1341–1350. DOI: https://doi.org/10.1161/CIRCULATIONAHA.115.018926

- Mendis S, Graham I, Narula J. Addressing the Global Burden of Cardiovascular Diseases: Need for Scalable and Sustainable Frameworks. *Glob Heart*. 2022; 17(1): 48. DOI: https://doi.org/10.5334/ gh.1139
- 21. Visseren FLJ, Mach F, Smulders YM, et al. 2021 ESC Guidelines on Cardiovascular Disease Prevention in Clinical Practice: Developed by the Task Force for Cardiovascular Disease Prevention in Clinical Practice with Representatives of the European Society Of Cardiology and 12 Medical Societies with the Special Contribution of the European Association of Preventive Cardiology (EAPC). *European Heart Journal*. 2021; 42: 3227–3337. DOI: https://doi.org/10.1093/eurheartj/ehab484
- 22. World Health Organization. Web Annex A. World Health Organization Model List of Essential Medicines 23rd List, 2023. In: The selection and use of essential medicines 2023: Executive summary of the report of the 24th WHO Expert Committee on the Selection and Use of Essential Medicines, 24 28 April 2023. Geneva: World Health Organization; 2023.
- 23. Aktaa S, Gencer B, Arbelo E, et al. European Society of Cardiology Quality Indicators for Cardiovascular Disease Prevention: Developed by the Working Group for Cardiovascular Disease Prevention Quality Indicators in Collaboration with the European Association for Preventive Cardiology of the European Society of Cardiology. *Eur J Prev Cardiol*. 2022; 29(7): 1060–1071. DOI: https://doi.org/10.1093/eurjpc/zwab160
- 24. Bays HE, Kulkarni A, German C, et al. Ten Things to Know About Ten Cardiovascular Disease Risk Factors – 2022. Am J Prev Cardiol. 2022; 10: 100342. DOI: https://doi.org/10.1016/j.ajpc.2022.100342
- Webster R, Murphy A, Bygrave H, Ansbro É, Grobbee DE, Perel P. Implementing Fixed Dose Combination Medications for the Prevention and Control of Cardiovascular Diseases. *Glob Heart*. 2020; 15(1). DOI: https://doi.org/10.5334/gh.860
- 26. **Centers for Disease Control and Prevention.** Best Practices for Heart Disease and Stroke A Guide to Effective Approaches and Strategies. Centers for Disease Control and Prevention; 2022.
- 27. Schwalm J-D, McKee M, Huffman MD, Yusuf S. Resource Effective Strategies to Prevent and Treat Cardiovascular Disease. *Circulation*. 2016; 133(8): 742–755. DOI: https://doi.org/10.1161/ CIRCULATIONAHA.115.008721
- Singh K, Bawa VS, Venkateshmurthy NS, et al. Assessment of Studies of Quality Improvement Strategies to Enhance Outcomes in Patients with Cardiovascular Disease. JAMA Network Open. 2021; 4(6): e2113375–e2113375. DOI: https://doi.org/10.1001/jamanetworkopen.2021.13375
- Virani SS, Newby LK, Arnold SV, et al. 2023 AHA/ACC/ACCP/ASPC/NLA/PCNA Guideline for the Management of Patients With Chronic Coronary Disease: A Report of the American Heart Association/ American College of Cardiology Joint Committee on Clinical Practice Guidelines. *Circulation*. 2023; 148(9): e9–e119. DOI: https://doi.org/10.1161/CIR.000000000001183
- 30. Fox KA, Metra M, Morais J, Atar D. The Myth of 'Stable' Coronary Artery Disease. *Nature Reviews Cardiology*. 2020; 17(1): 9–21. DOI: https://doi.org/10.1038/s41569-019-0233-y
- 31. **Capodanno D, Bhatt DL, Eikelboom JW,** et al. Dual-Pathway Inhibition for Secondary and Tertiary Antithrombotic Prevention in Cardiovascular Disease. *Nature Reviews Cardiology*. 2020; 17(4): 242– 257. DOI: https://doi.org/10.1038/s41569-019-0314-y
- Kerr AJ, Broad J, Wells S, Riddell T, Jackson R. Should the First Priority in Cardiovascular Risk Management Be Those with Prior Cardiovascular Disease? *Heart*. 2009; 95(2): 125–129. DOI: https:// doi.org/10.1136/hrt.2007.140905
- 33. **Yusuf S.** Two Decades of Progress in Preventing Vascular Disease. *Lancet (London, England)*. 2002; 360(9326): 2–3. DOI: https://doi.org/10.1016/S0140-6736(02)09358-3
- 34. **Taylor RS, Dalal HM, McDonagh ST.** The Role of Cardiac Rehabilitation in Improving Cardiovascular Outcomes. *Nature Reviews Cardiology*. 2022; 19(3): 180–194. DOI: https://doi.org/10.1038/s41569-021-00611-7
- 35. Lloyd-Jones DM, Morris PB, Ballantyne CM, et al. 2022 ACC Expert Consensus Decision Pathway on the Role of Nonstatin Therapies for LDL-Cholesterol Lowering in the Management of Atherosclerotic Cardiovascular Disease Risk: A Report of the American College of Cardiology Solution Set Oversight Committee. J Am Coll Cardiol. 2022; 80(14): 1366-1418. DOI: https://doi.org/10.1016/j. jacc.2022.07.006
- Eikelboom JW, Connolly SJ, Bosch J, et al. Rivaroxaban with or without Aspirin in Stable Cardiovascular Disease. N Engl J Med. 2017; 377(14): 1319–1330. DOI: https://doi.org/10.1056/ NEJMoa1709118
- 37. **Mega JL, Braunwald E, Wiviott SD,** et al. Rivaroxaban in Patients with a Recent Acute Coronary Syndrome. *N Engl J Med*. 2012; 366(1): 9–19. DOI: https://doi.org/10.1056/NEJMoa1112277
- Brown E, Heerspink HJL, Cuthbertson DJ, Wilding JPH. SGLT2 Inhibitors and GLP-1 Receptor Agonists: Established and Emerging Indications. *Lancet*. 2021; 398(10296): 262–276. DOI: https://doi. org/10.1016/S0140-6736(21)00536-5
- Nissen SE, Lincoff AM, Brennan D, et al. Bempedoic Acid and Cardiovascular Outcomes in Statin-Intolerant Patients. N Engl J Med. 2023; 388(15): 1353–1364. DOI: https://doi.org/10.1056/ NEJMoa2215024

- 40. Nidorf SM, Eikelboom JW, Budgeon CA, Thompson PL. Low-dose colchicine for secondary prevention of cardiovascular disease. *J Am Coll Cardiol*. 2013; 61(4): 404–410. DOI: https://doi. org/10.1016/j.jacc.2012.10.027
- 41. **Deftereos SG, Beerkens FJ, Shah B,** et al. Colchicine in Cardiovascular Disease: In-Depth Review. *Circulation*. 2022; 145(1): 61–78. DOI: https://doi.org/10.1161/CIRCULATIONAHA.121.056171
- 42. **Ortega-Paz L, Capodanno D, Angiolillo DJ.** Canakinumab for Secondary Prevention of Coronary Artery Disease. *Future Cardiology*. 2021; 17(3): 427–442. DOI: https://doi.org/10.2217/fca-2020-0211
- Tardif J-C, Kouz S, Waters DD, et al. Efficacy and Safety of Low-Dose Colchicine after Myocardial Infarction. New England J Med. 2019; 381(26): 2497–2505. DOI: https://doi.org/10.1056/ NEJMoa1912388
- 44. Nidorf SM, Fiolet AT, Mosterd A, et al. Colchicine in Patients with Chronic Coronary Disease. New England J Med. 2020; 383(19): 1838–1847. DOI: https://doi.org/10.1056/NEJMoa2021372
- Ridker PM, Everett BM, Pradhan A, et al. Low-Dose Methotrexate for the Prevention of Atherosclerotic Events. New England J Med. 2019; 380(8): 752–762. DOI: https://doi.org/10.1056/ NEJMoa1809798
- 46. Jaiswal V, Ang SP, Yaqoob S, et al. Cardioprotective Effects of Influenza Vaccination among Patients with Established Cardiovascular Disease or at High Cardiovascular Risk: A Systematic Review and Meta-Analysis. Eur J Prev Cardiol. 2022; 29(14): 1881–1892. DOI: https://doi.org/10.1093/eurjpc/ zwac152
- Diaz-Arocutipa C, Saucedo-Chinchay J, Mamas MA, Vicent L. Influenza Vaccine Improves Cardiovascular Outcomes in Patients with Coronary Artery Disease: A Systematic Review and Meta-Analysis. *Travel Medicine and Infectious Disease*; 2022: 102311. DOI: https://doi.org/10.1016/j. tmaid.2022.102311
- Maniar YM, Al-Abdouh A, Michos ED. Influenza Vaccination for Cardiovascular Prevention: Further Insights from the IAMI Trial and an Updated Meta-Analysis. *Current Cardiology Reports*. 2022; 24(10): 1327–1335. DOI: https://doi.org/10.1056/NEJMoa1702090
- Kwong JC, Schwartz KL, Campitelli MA, et al. Acute Myocardial Infarction after Laboratory-Confirmed Influenza Infection. N Engl J Med. 2018; 378(4): 345–353. DOI: https://doi.org/10.1056/ NEJMoa1702090
- Driggin E, Maddox TM, Ferdinand KC, et al. ACC Health Policy Statement on Cardiovascular Disease Considerations for COVID-19 Vaccine Prioritization: A Report of the American College of Cardiology Solution Set Oversight Committee. J Am Coll Cardiol. 2021; 77(15): 1938–1948. DOI: https://doi. org/10.1016/j.jacc.2021.02.017
- 51. Eurich DT, Johnstone JJ, Minhas-Sandhu JK, Marrie TJ, Majumdar SR. Pneumococcal Vaccination and Risk Of Acute Coronary Syndromes in Patients with Pneumonia: Population-Based Cohort Study. *Heart*. 2012; 98(14): 1072–1077. DOI: https://doi.org/10.1136/heartjnl-2012-301743
- 52. **McEvoy JW, Jennings C, Kotseva K,** et al. INTERASPIRE: An International Survey of Coronary Patients; Their Cardiometabolic, Renal and Biomarker Status; and the Quality of Preventive Care Delivered in All WHO Regions: In Partnership with the World Heart Federation, European Society of Cardiology, Asia Pacific Society of Cardiology, InterAmerican Society of Cardiology, and PanAfrican Society of Cardiology. *Curr Cardiol Rep.* 2021; 23(10): 136. DOI: https://doi.org/10.1007/s11886-021-01568-2
- 53. Teo K, Lear S, Islam S, et al. Prevalence of a Healthy Lifestyle among Individuals with Cardiovascular Disease in High-, Middle- and Low-Income Countries: The Prospective Urban Rural Epidemiology (PURE) study. Jama. 2013; 309(15): 1613–1621. DOI: https://doi.org/10.1001/jama.2013.3519
- 54. Yusuf S, Islam S, Chow CK, et al. Use of Secondary Prevention Drugs for Cardiovascular Disease in the Community in High-Income, Middle-Income, and Low-Income Countries (the PURE Study): A Prospective Epidemiological Survey. *The Lancet*. 2011; 378(9798): 1231–1243. DOI: https://doi. org/10.1016/S0140-6736(11)61215-4
- 55. Kotseva K, De Backer G, De Bacquer D, et al. Lifestyle and Impact on Cardiovascular Risk Factor Control in Coronary Patients across 27 Countries: Results from the European Society of Cardiology ESC-EORP EUROASPIRE V Registry. Eur J Prev Cardiol. 2019; 26(8): 824–835. DOI: https://doi. org/10.1177/2047487318825350
- 56. Pedretti RFE, Hansen D, Ambrosetti M, et al. How to Optimize the Adherence to a Guideline-Directed Medical Therapy in the Secondary Prevention of Cardiovascular Diseases: A Clinical Consensus Statement from the European Association of Preventive Cardiology (EAPC). Eur J Prev Cardiol; 2022. DOI: https://doi.org/10.1093/eurjpc/zwac204
- 57. **De Bacquer D, Astin F, Kotseva K,** et al. Poor Adherence to Lifestyle Recommendations in Patients with Coronary Heart Disease: Results from the EUROASPIRE Surveys. *European Journal of Preventive Cardiology*. 2022; 29(2): 383–395. DOI: https://doi.org/10.1093/eurjpc/zwab115
- Yue J, Kazi S, Nguyen T, Chow CK. Comparing Secondary Prevention for Patients with Coronary Heart Disease and Stroke Attending Australian General Practices: A Cross-Sectional Study Using Nationwide Electronic Database. *BMJ Qual Saf*; 2023. DOI: https://doi.org/10.1136/bmjqs-2022-015699

- Lu J, Zhang L, Lu Y, et al. Secondary Prevention of Cardiovascular Disease in China. Heart. 2020; 106(17): 1349–1356. DOI: https://doi.org/10.1136/heartjnl-2019-315884
- 60. **Yoo SGK, Chung GS, Bahendeka SK,** et al. Aspirin for Secondary Prevention of Cardiovascular Disease in 51 Low-, Middle-, and High-Income Countries. *Jama*. 2023; 330(8): 715–724. DOI: https://doi.org/10.1001/jama.2023.12905
- 61. Walli-Attaei M, Joseph P, Rosengren A, et al. Variations between Women and Men in Risk Factors, Treatments, Cardiovascular Disease Incidence, and Death in 27 High-Income, Middle-Income, and Low-Income Countries (PURE): A Prospective Cohort Study. *Lancet.* 2020; 396(10244): 97–109. DOI: https://doi.org/10.1016/S0140-6736(20)30543-2
- 62. **Yusuf S, Rangarajan S, Teo K,** et al. Cardiovascular Risk and Events in 17 Low-, Middle-, and High-Income Countries. *N Eng J Med*. 2014; 371(9): 818–827. DOI: https://doi.org/10.1056/ NEJMoa1311890
- 63. **Mendis S, Abegunde D, Yusuf S,** et al. WHO study on Prevention of REcurrences of Myocardial Infarction and StrokE (WHO-PREMISE). *Bull World Health Organ*. 2005; 83(11): 820–829.
- 64. **Marcus ME, Manne-Goehler J, Theilmann M,** et al. Use of Statins for the Prevention of Cardiovascular Disease in 41 Low-Income and Middle-Income Countries: A Cross-Sectional Study of Nationally Representative, Individual-Level Data. *Lancet Glob Health*. 2022; 10(3): e369–e379. DOI: https://doi. org/10.1016/S2214-109X(21)00551-9
- Schutte AE, Jafar TH, Poulter NR, et al. Addressing Global Disparities in Blood Pressure Control: Perspectives of the International Society of Hypertension. *Cardiovascular Research*. 2023; 119(2): 381–409. DOI: https://doi.org/10.1093/cvr/cvac130
- 66. **Nogueira L, White KE, Bell B,** et al. The Role of Behavioral Medicine in Addressing Climate Change-Related Health Inequities. *Transl Behav Med.* 2022; 12(4): 526–534. DOI: https://doi.org/10.1093/tbm/ ibac005
- 67. Jacobsen AP, Khiew YC, Duffy E, et al. Climate Change and the Prevention of Cardiovascular Disease. Am J Prev Cardiol. 2022; 12: 100391. DOI: https://doi.org/10.1016/j.ajpc.2022.100391
- Collaboration AT. Collaborative Meta-Analysis of Randomised Trials of Antiplatelet Therapy for Prevention of Death, Myocardial Infarction, and Stroke in High Risk Patients. *Bmj.* 2002; 324(7329): 71–86. DOI: https://doi.org/10.1136/bmj.324.7329.71
- 69. **Galper BZ, Mauri L.** Antiplatelet Therapy after Coronary Stenting. *Current Treatment Options in Cardiovascular Medicine*. 2013; 15: 1–10. DOI: https://doi.org/10.1007/s11936-012-0223-4
- 70. **Kinlay S, Young MM, Sherrod R, Gagnon DR.** Long-Term Outcomes and Duration of Dual Antiplatelet Therapy after Coronary Intervention with Second-Generation Drug-Eluting Stents: The Veterans Affairs Extended DAPT Study. *Journal of the American Heart Association*. 2023; 12(2): e027055. DOI: https://doi.org/10.1161/JAHA.122.027055
- Kedhi E, Delewi R, Fabris E, et al. Duration of Dual Antiplatelet Therapy after Myocardial Infarction: Insights from a Pooled Database of the SMART-DATE and DAPT-STEMI Trials. *Atherosclerosis*. 2020; 315: 55–61. DOI: https://doi.org/10.1016/j.atherosclerosis.2020.11.003
- 72. **Group HPSC.** MRC/BHF Heart Protection Study of Cholesterol Lowering with Simvastatin in 20 536 High-Risk Individuals: A Randomised Placebocontrolled Trial. *The Lancet*. 2002; 360(9326): 7–22. DOI: https://doi.org/10.1016/S0140-6736(02)09327-3
- 73. Mach F, Baigent C, Catapano AL, et al. 2019 ESC/EAS Guidelines for the Management of Dyslipidaemias: Lipid Modification to Reduce Cardiovascular Risk. *Eur Heart J.* 2020; 41(1): 111–188. DOI: https://doi.org/10.1093/eurheartj/ehz455
- 74. **Grundy SM, Stone NJ, Bailey AL,** et al. 2018 AHA/ACC/AACVPR/AAPA/ABC/ACPM/ADA/AGS/APhA/ ASPC/NLA/PCNA Guideline on the Management of Blood Cholesterol: Executive Summary: A Report of the American College of Cardiology/American Heart Association Task Force on Clinical Practice Guidelines. *J Am Coll Cardiol*. 2019; 73(24): 3168–3209. DOI: https://doi.org/10.1016/j. jacc.2018.11.002
- 75. **Baigent C, Keech A, Kearney PM**, et al. Efficacy and Safety of Cholesterol-Lowering Treatment: Prospective Meta-Analysis of Data from 90,056 Participants in 14 Randomised Trials of Statins. *Lancet*. 2005; 366(9493): 1267–1278. DOI: https://doi.org/10.1016/S0140-6736(05)67394-1
- 76. Freemantle N, Cleland J, Young P, Mason J, Harrison J. β Blockade after Myocardial Infarction: Systematic Review and Meta Regression Analysis. *Bmj.* 1999; 318(7200): 1730–1737. DOI: https://doi. org/10.1136/bmj.318.7200.1730
- 77. Andersson C, Shilane D, Go AS, et al. Beta-Blocker Therapy And Cardiac Events among Patients with Newly Diagnosed Coronary Heart Disease. *Journal of the American College of Cardiology*. 014; 64(3): 247–252. DOI: https://doi.org/10.1016/j.jacc.2014.04.042
- 78. Yusuf S, Sleight P, Pogue Jf, Bosch J, Davies R, Dagenais G. Effects of an Angiotensin-Converting-Enzyme Inhibitor, Ramipril, on Cardiovascular Events in High-Risk Patients. *N Eng J Med*. 2000; 342(3): 145–153. DOI: https://doi.org/10.1056/NEJM200001203420301
- 79. Lewis CE, Fine LJ, Beddhu S, et al. Final Report of a Trial of Intensive versus Standard Blood-Pressure Control. *N Engl J Med*. 2021; 384(20): 1921–1930. DOI: https://doi.org/10.1056/NEJMoa1901281

- 80. NDA approval (215727) June 2023. US Food and Drug Administration. https://www.accessdata.fda. gov/drugsatfda\_docs/appletter/2023/2157270rig1s000ltr.pdf. Published 2023. Accessed.
- Behrouzi B, Bhatt DL, Cannon CP, et al. Association of Influenza Vaccination with Cardiovascular Risk: A Meta-analysis. JAMA Netw Open. 2022; 5(4): e228873. DOI: https://doi.org/10.1001/ jamanetworkopen.2022.8873
- 82. **Fröbert O, Götberg M, Erlinge D,** et al. Influenza Vaccination after Myocardial Infarction: A Randomized, Double-Blind, Placebo-Controlled, Multicenter Trial. *Circulation*. 2021; 144(18): 1476–1484. DOI: https://doi.org/10.1161/CIRCULATIONAHA.121.057042
- 83. **Barbetta L, Correia ETO, Gismondi R, Mesquita ET.** Influenza Vaccination as Prevention Therapy for Stable Coronary Artery Disease and Acute Coronary Syndrome: A Meta-Analysis of Randomized Trials. *Am J Med*. 2023; 136(5): 466–475. DOI: https://doi.org/10.1016/j.amjmed.2023.02.004
- 84. **Dibben GO, Faulkner J, Oldridge N,** et al. Exercise-Based Cardiac Rehabilitation for Coronary Heart Disease: A Meta-Analysis. *Eur Heart J.* 2023; 44(6): 452–469. DOI: https://doi.org/10.1093/eurheartj/ ehac747
- Shields GE, Wells A, Doherty P, Heagerty A, Buck D, Davies LM. Cost-Effectiveness of Cardiac Rehabilitation: A Systematic Review. *Heart*. 2018; 104(17): 1403–1410. DOI: https://doi.org/10.1136/ heartjnl-2017-312809
- 86. Ambrosetti M, Abreu A, Corrà U, et al. Secondary Prevention through Comprehensive Cardiovascular Rehabilitation: From Knowledge to Implementation. 2020 Update. A Position Paper from the Secondary Prevention and Rehabilitation Section of the European Association of Preventive Cardiology. Eur J Prev Cardiol; 2020. DOI: https://doi.org/10.1177/2047487320913379
- Hansen D, Abreu A, Ambrosetti M, et al. Exercise Intensity Assessment and Prescription in Cardiovascular Rehabilitation and Beyond: Why and How: A Position Statement from the Secondary Prevention and Rehabilitation Section of the European Association of Preventive Cardiology. *Eur J Prev Cardiol*. 2022; 29(1): 230–245. DOI: https://doi.org/10.1093/eurjpc/zwab007
- Eijsvogels TM, Maessen MF, Bakker EA, et al. Association of Cardiac Rehabilitation with All-Cause Mortality among Patients with Cardiovascular Disease in the Netherlands. JAMA Network Open. 2020; 3(7) :e2011686–e2011686. DOI: https://doi.org/10.1001/jamanetworkopen.2020.11686
- 89. **Beatty AL, Beckie TM, Dodson J,** et al. A New Era in Cardiac Rehabilitation Delivery: Research Gaps, Questions, Strategies, and Priorities. *Circulation*. 2023; 147(3): 254–266. DOI: https://doi.org/10.1161/ CIRCULATIONAHA.122.061046
- Wu AD, Lindson N, Hartmann-Boyce J, et al. Smoking Cessation for Secondary Prevention of Cardiovascular Disease. *Cochrane Database of Systematic Reviews*. 2022; 8. DOI: https://doi. org/10.1002/14651858.CD014936.pub2
- Robijn AL, Woodward M, Pearson SA, et al. Uptake of Prescription Smoking Cessation Pharmacotherapies after Hospitalization for Major Cardiovascular Disease. *Eur J Prev Cardiol*. 2022; 29(17): 2173–2182. DOI: https://doi.org/10.1093/eurjpc/zwac172
- Krist AH, Davidson KW, Mangione CM, et al. Interventions for Tobacco Smoking Cessation in Adults, Including Pregnant Persons: US Preventive Services Task Force Recommendation Statement. *Jama*. 2021; 325(3): 265–279. DOI: https://doi.org/10.1001/jama.2020.25019
- 93. E-cigarettes are Harmful to Health. WHO. https://www.who.int/news/item/05-02-2020-e-cigarettesare-harmful-to-health. Published 2020. Accessed.
- 94. **Kennedy CD, van Schalkwyk MCI, McKee M, Pisinger C.** The Cardiovascular Effects of Electronic Cigarettes: A Systematic Review of Experimental Studies. *Prev Med.* 2019; 127: 105770. DOI: https:// doi.org/10.1016/j.ypmed.2019.105770
- 95. **Bianco E, Skipalskyi A, Goma F,** et al. E-Cigarettes: A New Threat to Cardiovascular Health – A World Heart Federation Policy Brief. *Glob Heart*. 2021; 16(1): 72. DOI: https://doi. org/10.1177/2047487320941993
- 96. **Kavousi M, Pisinger C, Barthelemy JC**, et al. Electronic Cigarettes and Health with Special Focus on Cardiovascular Effects: Position Paper of the European Association of Preventive Cardiology (EAPC). *Eur J Prev Cardiol*. 2020; 2047487320941993. DOI: https://doi.org/10.1177/2047487320941993
- 97. World Health Organization. Physical Activity: Key Facts. https://www.who.int/news-room/factsheets/detail/physical-activity. Published 2022. Accessed 10 January, 2023.
- 98. Karam G, Agarwal A, Sadeghirad B, et al. Comparison of Seven Popular Structured Dietary Programmes and Risk of Mortality and Major Cardiovascular Events in Patients at Increased Cardiovascular Risk: Systematic Review and Network Meta-Analysis. *Bmj.* 2023; 380. DOI: https://doi. org/10.1136/bmj-2022-072003
- Anderson BO, Berdzuli N, Ilbawi A, et al. Health and Cancer Risks Associated with Low Levels of Alcohol Consumption. *The Lancet Public Health*. 2023; 8(1): e6–e7. DOI: https://doi.org/10.1016/ S2468-2667(22)00317-6
- 100. Delgado-Lista J, Alcala-Diaz JF, Torres-Peña JD, et al. Long-Term Secondary Prevention of Cardiovascular Disease with a Mediterranean Diet and a Low-Fat Diet (CORDIOPREV): A Randomised Controlled Trial. *Lancet*. 2022; 399(10338): 1876–1885. DOI: https://doi.org/10.1016/S0140-6736(22)00122-2

- 101. Lopez-Jimenez F, Almahmeed W, Bays H, et al. Obesity and Cardiovascular Disease: Mechanistic Insights and Management Strategies. A Joint Position Paper by the World Heart Federation and World Obesity Federation. Eur J Prev Cardiol. 2022; 29(17): 2218–2237. DOI: https://doi.org/10.1093/eurjpc/ zwac187
- 102. Aminian A, Zajichek A, Arterburn DE, et al. Association of Metabolic Surgery with Major Adverse Cardiovascular Outcomes in Patients with Type 2 Diabetes and Obesity. *Jama*. 2019; 322(13): 1271– 1282. DOI: https://doi.org/10.1001/jama.2019.14231
- 103. Lincoff AM, Brown-Frandsen K, Colhoun HM, Deanfield J, Emerson SS, Esbjerg S, et al. Semaglutide and Cardiovascular Outcomes in Obesity without Diabetes. *N Engl J Med*. 2023 Nov 11. DOI: https:// doi.org/10.1056/NEJMoa230756
- 104. Miller V, Nambiar L, Saxena M, et al. Exploring the Barriers to and Facilitators of Using Evidence-Based Drugs in the Secondary Prevention of Cardiovascular Diseases: Findings from a Multistakeholder, Qualitative Analysis. *Global Heart*. 2018; 13(1): 27–34. e17. DOI: https://doi. org/10.1016/j.gheart.2017.08.001
- 105. **Banerjee A, Khandelwal S, Nambiar L,** et al. Health System Barriers and Facilitators to Medication Adherence for the Secondary Prevention of Cardiovascular Disease: A Systematic Review. *Open Heart*. 2016; 3(2): e000438. DOI: https://doi.org/10.1136/openhrt-2016-000438
- 106. Lamelas PM, Yusuf S, Schwalm J. Effective Approaches to Address the Global Cardiovascular Disease Burden. *Current Opinion in Cardiology*. 2017; 32(5): 557–566. DOI: https://doi.org/10.1097/ HCO.00000000000433
- 107. Uchmanowicz I, Hoes A, Perk J, et al. Optimising Implementation of European Guidelines on Cardiovascular Disease Prevention in Clinical Practice: What Is Needed? Eur J Prev Cardiol. 2021; 28(4): 426–431. DOI: https://doi.org/10.1177/2047487320926776
- 108. Schwalm J, Walli-Attaei M, Yusuf S. New Approaches Needed to Improve Prevention of Cardiovascular Disease. JAMA Network Open. 2023; 6(1): e2251162–e2251162. DOI: https://doi. org/10.1001/jamanetworkopen.2022.51162
- 109. **Ohm J, Skoglund PH, Häbel H,** et al. Association of Socioeconomic Status with Risk Factor Target Achievements and Use of Secondary Prevention after Myocardial Infarction. *JAMA Network Open*. 2021; 4(3): e211129-e211129. DOI: https://doi.org/10.1001/jamanetworkopen.2021.1129
- 110. Schultz WM, Kelli HM, Lisko JC, et al. Socioeconomic Status and Cardiovascular Outcomes: Challenges and Interventions. *Circulation*. 2018; 137(20): 2166–2178. DOI: https://doi.org/10.1161/ CIRCULATIONAHA.117.029652
- 111. Chow CK, Jolly S, Rao-Melacini P, Fox KA, Anand SS, Yusuf S. Association of Diet, Exercise, and Smoking Modification with Risk of Early Cardiovascular Events after Acute Coronary Syndromes. *Circulation*. 2010; 121(6): 750–758. DOI: https://doi.org/10.1161/CIRCULATIONAHA.109.891523
- 112. **Kotseva K, Wood D, De Bacquer D,** et al. EUROASPIRE IV: A European Society of Cardiology survey on the Lifestyle, Risk Factor and Therapeutic Management of Coronary Patients from 24 European Countries. *Eur J Prev Cardiol*. 2016; 23(6): 636–648. DOI: https://doi.org/10.1177/2047487315569401
- 113. **Murray J, Craigs CL, Hill KM, Honey S, House A.** A Systematic Review of Patient Reported Factors Associated with Uptake and Completion of Cardiovascular Lifestyle Behaviour Change. *BMC Cardiovascular Disorders*. 2012; 12(1): 1–12. DOI: https://doi.org/10.1186/1471-2261-12-120
- 114. Kolandaivelu K, Leiden Bb, O'gara Pt, Bhatt Dl. Non-Adherence to Cardiovascular Medications. *Eur Heart J.* 2014; 35(46): 3267–3276. DOI: https://doi.org/10.1093/eurheartj/ehu364
- 115. **Simon ST, Kini V, Levy AE, Ho PM.** Medication Adherence in Cardiovascular Medicine. *Bmj.* 2021; 374. DOI: https://doi.org/10.1136/bmj.n1493
- 116. **Chowdhury R, Khan H, Heydon E,** et al. Adherence to Cardiovascular Therapy: A Meta-Analysis of Prevalence and Clinical Consequences. *Eur Heart J.* 2013; 34(38): 2940–2948. DOI: https://doi.org/10.1093/eurheartj/eht295
- 117. **Bansilal S, Castellano JM, Garrido E,** et al. Assessing the Impact of Medication Adherence on Long-Term Cardiovascular Outcomes. *Journal of the American College of Cardiology*. 2016; 68(8): 789–801. DOI: https://doi.org/10.1016/j.jacc.2016.06.005
- 118. **De Backer G, Jankowski P, Kotseva K,** et al. Management of Dyslipidaemia in Patients with Coronary Heart Disease: Results from the ESC-EORP EUROASPIRE V Survey in 27 Countries. *Atherosclerosis*. 2019; 285: 135–146. DOI: https://doi.org/10.1016/j.atherosclerosis.2019.03.014
- 119. Ray KK, Molemans B, Schoonen WM, et al. EU-Wide Cross-Sectional Observational Study of Lipid-Modifying Therapy Use in Secondary and Primary Care: the DA VINCI study. *Eur J Prev Cardiol*. 2021; 28(11): 1279-1289. DOI: https://doi.org/10.1093/eurjpc/zwaa047
- 120. **Rosenbaum L.** Beyond belief—How People Feel About Taking Medications For Heart Disease. In Vol 372: *Mass Medical Soc*; 2015: 183–187. DOI: https://doi.org/10.1056/NEJMms1409015
- 121. Lauffenburger JC, Isaac T, Bhattacharya R, Sequist TD, Gopalakrishnan C, Choudhry NK. Prevalence and Impact of Having Multiple Barriers to Medication Adherence in Nonadherent Patients with Poorly Controlled Cardiometabolic Disease. *Am J Cardiol*. 2020; 125(3): 376–382. DOI: https://doi. org/10.1016/j.amjcard.2019.10.043

- 122. **Magnani JW, Mujahid MS, Aronow HD,** et al. Health Literacy and Cardiovascular Disease: Fundamental Relevance to Primary and Secondary Prevention: A Scientific Statement from the American Heart Association. *Circulation*. 2018; 138(2): e48–e74. DOI: https://doi.org/10.1161/ CIR.00000000000579
- 123. **Navar AM, Wang TY, Mi X,** et al. Influence of Cardiovascular Risk Communication Tools and Presentation Formats on Patient Perceptions and Preferences. *JAMA Cardiol*. 2018; 3(12): 1192–1199. DOI: https://doi.org/10.1001/jamacardio.2018.3680
- 124. **Balady GJ, Ades PA, Bittner VA**, et al. Referral, Enrollment, and Delivery of Cardiac Rehabilitation/ Secondary Prevention Programs at Clinical Centers and Beyond: A Presidential Advisory from the American Heart Association. *Circulation*. 2011; 124(25): 2951–2960. DOI: https://doi.org/10.1161/ CIR.0b013e31823b21e2
- 125. Choudhry NK, Avorn J, Glynn RJ, et al. Full Coverage for Preventive Medications after Myocardial Infarction. N Engl J Med. 2011; 365(22): 2088–2097. DOI: https://doi.org/10.1056/NEJMsa1107913
- 126. **Liprandi ÁS, Liprandi MIS, Zaidel EJ,** et al. Influenza Vaccination for the Prevention of Cardiovascular Disease in the Americas: Consensus Document of the Inter-American Society of Cardiology and the Word Heart Federation. *Glob Heart*. 2021; 16(1): 55. DOI: https://doi.org/10.5334/gh.1069
- 127. **Chow CK, Nguyen TN, Marschner S,** et al. Availability and Affordability of Medicines and Cardiovascular Outcomes in 21 High-Income, Middle-Income and Low-Income Countries. *BMJ Global Health*. 2020; 5(11): e002640. DOI: https://doi.org/10.1136/bmjgh-2020-002640
- 128. **Attaei MW, Khatib R, McKee M,** et al. Availability and Affordability of Blood Pressure-Lowering Medicines and the Effect On Blood Pressure Control in High-Income, Middle-Income, and Low-Income Countries: an Analysis of the PURE Study Data. *The Lancet Public Health*. 2017; 2(9): e411–e419. DOI: https://doi.org/10.1016/S2468-2667(17)30141-X
- 129. **Khatib R, McKee M, Shannon H,** et al. Availability and Affordability of Cardiovascular Disease Medicines and Their Effect on Use in High-Income, Middle-Income, and Low-Income Countries: An Analysis of the PURE Study Data. *The Lancet*. 2016; 387(10013): 61–69. DOI: https://doi.org/10.1016/ S0140-6736(15)00469-9
- 130. **Grace SL, Kotseva K, Whooley MA.** Cardiac Rehabilitation: Under-Utilized Globally. *Current Cardiology Reports.* 2021; 23: 1–8. DOI: https://doi.org/10.1007/s11886-021-01543-x
- 131. **Taylor R, Fredericks S, Jones I,** et al. Global Perspectives on Heart Disease Rehabilitation and Secondary Prevention: A Scientific Statement from the Association of Cardiovascular Nursing and Allied Professions (ACNAP), European Association of Preventive Cardiology (EAPC), and International Council of Cardiovascular Prevention and Rehabilitation (ICCPR). *European Heart Journal*; 2023. DOI: https://doi.org/10.1093/eurheartj/ehad225
- 132. Moledina A, Tang KL. Socioeconomic Status, Mortality, and Access to Cardiac Services after Acute Myocardial Infarction in Canada: A Systematic Review and Meta-Analysis. *CJC Open*. 2021; 3(7): 950–964. DOI: https://doi.org/10.1016/j.cjco.2021.02.006
- 133. **Mamataz T, Uddin J, Alam SI,** et al. Effects Of Cardiac Rehabilitation in Low- and Middle-Income Countries: A Systematic Review and Meta-Analysis of Randomised Controlled Trials. *Progress in Cardiovascular Diseases*. 2022; 70: 119–174. DOI: https://doi.org/10.1016/j.pcad.2021.07.004
- 134. **González-Salvado V, Peña-Gil C, Lado-Baleato Ó,** et al. Offering, Participation and Adherence to Cardiac Rehabilitation Programmes in the Elderly: A European comparison based on the EU-CaRE multicentre observational study. *Eur J Prev Cardiol*. 2021; 28(5): 558-568. DOI: https://doi. org/10.1093/eurjpc/zwaa104
- 135. Chow CK, Brieger D, Ryan M, Kangaharan N, Hyun KK, Briffa T. Secondary Prevention Therapies in Acute Coronary Syndrome and Relation to Outcomes: Observational Study. *Heart Asia*. 2019; 11(1). DOI: https://doi.org/10.1136/heartasia-2018-011122
- 136. **Khatib R, McKee M, Shannon H,** et al. Availability and Affordability of Cardiovascular Disease Medicines and Their Effect on Use in High-Income, Middle-Income, and Low-Income Countries: An Analysis of the PURE Study Data. *Lancet*. 2016; 387(10013): 61–69. DOI: https://doi.org/10.1016/ S0140-6736(15)00469-9
- 137. Underberg J, Toth PP, Rodriguez F. LDL-C Target Attainment in Secondary Prevention of ASCVD in the United States: Barriers, Consequences of Nonachievement, and Strategies to Reach Goals. *Postgraduate Medicine*. 2022; 134(8): 752–762. DOI: https://doi.org/10.1080/00325481.2022.211749 8
- 138. **Cabana MD, Rand CS, Powe NR,** et al. Why Don't Physicians Follow Clinical Practice Guidelines? A Framework for Improvement. *Jama*. 1999; 282(15): 1458–1465. DOI: https://doi.org/10.1001/ jama.282.15.1458
- 139. Lebeau JP, Cadwallader JS, Vaillant-Roussel H, et al. General Practitioners' Justifications for Therapeutic Inertia in Cardiovascular Prevention: An Empirically Grounded Typology. BMJ Open. 2016; 6(5): e010639. DOI: https://doi.org/10.1136/bmjopen-2015-010639
- 140. Lewinski AA, Jazowski SA, Goldstein KM, Whitney C, Bosworth HB, Zullig LL. Intensifying Approaches to Address Clinical Inertia among Cardiovascular Disease Risk Factors: A Narrative Review. *Patient Educ Couns*. 2022; 105(12): 3381–3388. DOI: https://doi.org/10.1016/j.pec.2022.08.005

- 141. van Dijk WB, Schuit E, van der Graaf R, et al. Applicability of European Society of Cardiology Guidelines According to Gross National Income. *European Heart Journal*; 2023. DOI: https://doi. org/10.1093/eurheartj/ehac606
- 142. **Oliveira GMMd, Mendes M, Malachias MVB,** et al. 2017 Guidelines for Arterial Hypertension Management in Primary Health Care in Portuguese Language Countries. *Arquivos brasileiros de cardiologia*. 2017; 109: 389–396. DOI: https://doi.org/10.5935/abc.20170165
- 143. **Oliveira GMMd, Mendes M, Dutra OP,** et al. 2019: Recommendations for Reducing Tobacco Consumption in Portuguese-Speaking Countries-Positioning of the Federation of Portuguese Language Cardiology Societies. *Arquivos Brasileiros de Cardiologia*. 2019; 112: 477–486. DOI: https:// doi.org/10.5935/abc.20190071
- 144. **Primary health care.** World Health Organization. https://www.who.int/news-room/fact-sheets/ detail/primary-health-care. Published 2021. Accessed.
- 145. **Starfield B, Shi L, Macinko J.** Contribution of Primary Care to Health Systems and Health. *The Milbank Quarterly*. 2005; 83(3): 457–502. DOI: https://doi.org/10.1111/j.1468-0009.2005.00409.x
- 146. **Fixing Britain's health service means fixing its family doctors.** The Economist. https://www. economist.com/leaders/2023/01/12/fixing-britains-health-service-means-fixing-its-family-doctors. Published 2023. Accessed.
- 147. AMA warns GP practices face collapse because of funding crisis. Australian Medical Association. https://www.ama.com.au/ama-rounds/3-february-2023/articles/ama-warns-gp-practices-facecollapse-because-funding-crisis. Published 2023. Accessed.
- 148. Chow CK, Lock K, Teo K, Subramanian S, McKee M, Yusuf S. Environmental and Societal Influences Acting on Cardiovascular Risk Factors and Disease at a Population Level: A Review. *International J Epidemiol*. 2009; 38(6): 1580–1594. DOI: https://doi.org/10.1093/ije/dyn258
- 149. **Mendis S.** Global Progress in Prevention of Cardiovascular Disease. *Cardiovasc Diagn Ther*. 2017; 7(Suppl 1): S32–s38. DOI: https://doi.org/10.21037/cdt.2017.03.06
- 150. **Egede LE, Walker RJ.** Structural Racism, Social Risk Factors, and Covid-19—A Dangerous Convergence for Black Americans. *N Eng J Med.* 2020; 383(12): e77. DOI: https://doi.org/10.1056/ NEJMp2023616
- 151. **Homan P.** Structural Sexism and Health in the United States: A New Perspective on Health Inequality and the Gender System. *American Sociological Review*. 2019; 84(3): 486–516. DOI: https://doi.org/10.1177/0003122419848723
- 152. **Mufarreh A, Shah AJ, Vaccarino V, Kulshreshtha A.** Trends in Provision of Medications and Lifestyle Counseling in Ambulatory Settings by Gender and Race for Patients with Atherosclerotic Cardiovascular Disease, 2006–2016. *JAMA Network Open*. 2023; 6(1): e2251156–e2251156. DOI: https://doi.org/10.1001/jamanetworkopen.2022.51156
- 153. **Caceres BA, Brody AA, Halkitis PN, Dorsen C, Yu G, Chyun DA.** Sexual Orientation Differences in Modifiable Risk Factors for Cardiovascular Disease and Cardiovascular Disease Diagnoses in Men. *LGBT Health*. 2018; 5(5): 284–294. DOI: https://doi.org/10.1089/lgbt.2017.0220
- 154. **Caceres BA, Brody AA, Halkitis PN, Dorsen C, Yu G, Chyun DA.** Cardiovascular Disease Risk in Sexual Minority Women (18–59 Years Old): Findings from the National Health and Nutrition Examination Survey (2001–2012). *Women's Health Issues*. 2018; 28(4): 333–341. DOI: https://doi.org/10.1016/j. whi.2018.03.004
- 155. **Caceres BA, Brody A, Luscombe RE,** et al. A Systematic Review of Cardiovascular Disease in Sexual Minorities. *Am J Public Health*. 2017; 107(4): e13–e21. DOI: https://doi.org/10.2105/ AJPH.2016.303630
- 156. **Caceres BA, Sharma Y, Ravindranath R,** et al. Differences in Ideal Cardiovascular Health Between Sexual Minority and Heterosexual Adults. *JAMA Cardiology*. 2023; 8(4): 335–346. DOI: https://doi. org/10.1001/jamacardio.2022.5660
- 157. Javed Z, Haisum Maqsood M, Yahya T, et al. Race, Racism, and Cardiovascular Health: Applying a Social Determinants of Health Framework to Racial/Ethnic Disparities in Cardiovascular Disease. *Circulation: Cardiovascular Quality and Outcomes*. 2022; 15(1): e007917. DOI: https://doi.org/10.1161/ CIRCOUTCOMES.121.007917
- 158. **Churchwell K, Elkind MS, Benjamin RM,** et al. Call to Action: Structural Racism as A Fundamental Driver of Health Disparities: A Presidential Advisory from the American Heart Association. *Circulation*. 2020; 142(24): e454–e468. DOI: https://doi.org/10.1161/CIR.0000000000936
- 159. Addo J, Bhalla A, Crichton S, Rudd AG, McKevitt C, Wolfe CD. Provision of Acute Stroke Care and Associated Factors in a Multiethnic Population: Prospective Study with the South London Stroke Register. *Bmj.* 2011; 342. DOI: https://doi.org/10.1136/bmj.d744
- 160. **Asthana S, Moon G, Gibson A, Bailey T, Hewson P, Dibben C.** Inequity in Cardiovascular Care in the English National Health Service (NHS): A Scoping Review of the Literature. *Health & Social Care in the Community*. 2018; 26(3): 259–272. DOI: https://doi.org/10.1111/hsc.12384
- 161. **Mindell J, Klodawski E, Fitzpatrick J.** Using Routine Data to Measure Ethnic Differentials in Access to Coronary Revascularization. *J Public Health*. 2008; 30(1): 45–53. DOI: https://doi.org/10.1093/pubmed/fdm077

- 162. **The Health of People from Ethnic Minority Groups in England.** The King's Fund. https://www. kingsfund.org.uk/publications/health-people-ethnic-minority-groups-england#data. Published 2023. Accessed 5 Jun 2023.
- 163. Xia S, Du X, Guo L, et al. Sex Differences in Primary and Secondary Prevention of Cardiovascular Disease in China. *Circulation*. 2020; 141(7): 530–539. DOI: https://doi.org/10.1161/ CIRCULATIONAHA.119.043731
- 164. **Hyun K, Negrone A, Redfern J,** et al. Gender Difference in Secondary Prevention of Cardiovascular Disease and Outcomes Following the Survival of Acute Coronary Syndrome. *Heart, Lung and Circulation*. 2021; 30(1): 121–127. DOI: https://doi.org/10.1016/j.hlc.2020.06.026
- 165. Lee CMY, Mnatzaganian G, Woodward M, et al. Sex Disparities in the Management of Coronary Heart Disease in General Practices in Australia. *Heart*. 2019; 105(24): 1898–1904. DOI: https://doi. org/10.1136/heartjnl-2019-315134
- 166. **Oosenbrug E, Marinho RP, Zhang J,** et al. Sex Differences in Cardiac Rehabilitation Adherence: A Meta-Analysis. *Can J Cardiol*. 2016; 32(11): 1316–1324. DOI: https://doi.org/10.1016/j. cjca.2016.01.036
- 167. Sanderson BK, Bittner V. Women in Cardiac Rehabilitation: Outcomes and Identifying Risk for Dropout. Am Heart J. 2005; 150(5): 1052–1058. DOI: https://doi.org/10.1016/j.ahj.2004.12.027
- 168. **Kuehn BM.** Women May Benefit from Cardiac Rehabilitation Programs Tailored to Their Specific Needs. *Circulation*. 2017; 135(6): 612–613. DOI: https://doi.org/10.1161/ CIRCULATIONAHA.116.027064
- 169. **Beckie TM, Beckstead JW.** Predicting Cardiac Rehabilitation Attendance in A Gender-Tailored Randomized Clinical Trial. *J Cardiopulm Rehabil Prev.* 2010; 30(3): 147–156. DOI: https://doi. org/10.1097/HCR.0b013e3181d0c2ce
- 170. **Kindig DA, Panzer AM, Nielsen-Bohlman L.** Health Literacy: A Prescription to End Confusion; 2004. DOI: https://doi.org/10.17226/10883
- 171. **Mayberry LS, Schildcrout JS, Wallston KA,** et al. Health Literacy and 1-Year Mortality: Mechanisms of Association in Adults Hospitalized for Cardiovascular Disease. Paper Presented at: Mayo Clinic Proceedings; 2018. DOI: https://doi.org/10.1016/j.mayocp.2018.07.024
- 172. **Diederichs C, Jordan S, Domanska O, Neuhauser H.** Health Literacy in Men and Women with Cardiovascular Diseases and Its Association with the Use of Health Care Services-Results from the Population-Based GEDA2014/2015-EHIS Survey in Germany. *PLoS One*. 2018; 13(12): e0208303. DOI: https://doi.org/10.1371/journal.pone.0208303
- 173. **Nutbeam D.** The Evolving Concept of Health Literacy. *Social Science & Medicine*. 2008; 67(12): 2072–2078. DOI: https://doi.org/10.1016/j.socscimed.2008.09.050
- 174. **Nutbeam D.** Health Literacy as a Public Health Goal: A Challenge for Contemporary Health Education and Communication Strategies into the 21st Century. *Health Promotion International*. 2000; 15(3): 259–267. DOI: https://doi.org/10.1093/heapro/15.3.259
- 175. Health Literacy Universal Precautions Toolkit, 2nd Edition. Agency for Healthcare Research and Quality. https://www.ahrq.gov/health-literacy/improve/precautions/toolkit.html. Published 2020. Accessed.
- 176. Elwyn G, Cochran N, Pignone M. Shared Decision Making—The Importance of Diagnosing Preferences. JAMA Internal Medicine. 2017; 177(9): 1239–1240. DOI: https://doi.org/10.1001/ jamainternmed.2017.1923
- 177. **Stacey D, Légaré F, Col NF,** et al. Decision Aids for People Facing Health Treatment or Screening Decisions. *Cochrane Database Syst Rev.* 2014(1): Cd001431. DOI: https://doi.org/10.1002/14651858. CD001431.pub4
- 178. **Shay LA, Lafata JE.** Where Is the Evidence? A Systematic Review of Shared Decision Making and Patient Outcomes. *Med Decis Making*. 2015; 35(1): 114–131. DOI: https://doi. org/10.1177/0272989X14551638
- 179. **The Patient Education Materials Assessment Tool (PEMAT) and User's Guide.** Agency for Healthcare Research and Quality. https://www.ahrq.gov/health-literacy/patient-education/pemat. html. Published 2020. Accessed.
- 180. Elwyn G, O'Connor AM, Bennett C, et al. Assessing the Quality of Decision Support Technologies Using the International Patient Decision Aid Standards instrument (IPDASi). *PloS one*. 2009; 4(3): e4705. DOI: https://doi.org/10.1371/journal.pone.0004705
- 181. Beauchamp A, Talevski J, Niebauer J, et al. Health Literacy Interventions for Secondary Prevention of Coronary Artery Disease: A Scoping Review. Open Heart. 2022; 9(1). DOI: https://doi.org/10.1136/ openhrt-2021-001895
- 182. Jonkman NH, Schuurmans MJ, Jaarsma T, Shortridge-Baggett LM, Hoes AW, Trappenburg JC. Self-Management Interventions: Proposal and Validation of a New Operational Definition. Journal of Clinical Epidemiology. 2016; 80: 34–42. DOI: https://doi.org/10.1016/j.jclinepi.2016.08.001
- 183. Levine GN, Cohen BE, Commodore-Mensah Y, et al. Psychological Health, Well-Being, and the Mind-Heart-Body Connection: A Scientific Statement From the American Heart Association. *Circulation*. 2021; 143(10): e763–e783. DOI: https://doi.org/10.1161/CIR.0000000000947

- 184. Krist AH, Davidson KW, Mangione CM, et al. Behavioral Counseling Interventions to Promote a Healthy Diet and Physical Activity for Cardiovascular Disease Prevention in Adults With Cardiovascular Risk Factors: US Preventive Services Task Force Recommendation Statement. Jama. 2020; 324(20): 2069–2075. DOI: https://doi.org/10.1001/jama.2020.21749
- 185. Sisti LG, Dajko M, Campanella P, Shkurti E, Ricciardi W, De Waure C. The Effect of Multifactorial Lifestyle Interventions on Cardiovascular Risk Factors: A Systematic Review and Meta-Analysis of Trials Conducted in the General Population and High Risk Groups. *Preventive Medicine*. 2018; 109: 82–97. DOI: https://doi.org/10.1136/bmjopen-2016-015332
- 186. Kvarnström K, Airaksinen M, Liira H. Barriers and Facilitators to Medication Adherence: A Qualitative Study with General Practitioners. *BMJ Open*. 2018; 8(1): e015332. DOI: https://doi.org/10.1136/ bmjopen-2016-015332
- 187. Adusumalli S, Aragam G, Patel M. A Nudge towards Cardiovascular Health: Applications of Behavioral Economics for Primary and Secondary Cardiovascular Prevention. Current Treatment Options in Cardiovascular Medicine. 2020; 22: 1–17. DOI: https://doi.org/10.1007/s11936-020-00824-y
- 188. Chokshi NP, Adusumalli S, Small DS, et al. Loss-Framed Financial Incentives and Personalized Goal-Setting to Increase Physical Activity among Ischemic Heart Disease Patients Using Wearable Devices: The ACTIVE REWARD Randomized Trial. *Journal of the American Heart Association*. 2018; 7(12): e009173. DOI: https://doi.org/10.1161/JAHA.118.009173
- 189. **Adusumalli S, Kanter GP, Small DS,** et al. Effect of Nudges to Clinicians, Patients, or Both to Increase Statin Prescribing: A Cluster Randomized Clinical Trial. *JAMA cardiology*. 2023; 8(1): 23–30. DOI: https://doi.org/10.1001/jamacardio.2022.4373
- 190. **T O'Hagan E, McIntyre D, Nguyen T, Chow CK.** Hypertension Therapy Using Fixed-Dose Polypills That Contain at Least Three Medications. *Heart*; 2023. DOI: https://doi.org/10.1136/heartjnl-2022-321496
- 191. Medication use for secondary prevention after coronary heart disease hospitalisations. Australian Institute of Health and Welfare; 2022.
- 192. **Peiris D, Usherwood T, Panaretto K,** et al. The Treatment of cardiovascular Risk in Primary care using Electronic Decision supOrt (TORPEDO) Study-Intervention Development and Protocol For A Cluster Randomised, Controlled Trial of an Electronic Decision Support and Quality Improvement Intervention in Australian Primary Healthcare. *BMJ Open*. 2012; 2(6). DOI: https://doi.org/10.1136/ bmjopen-2012-002177
- 193. **Peiris DP, Joshi R, Webster RJ,** et al. An Electronic Clinical Decision Support Tool to Assist Primary Care Providers in Cardiovascular Disease Risk Management: Development and Mixed Methods Evaluation. *J Med Internet Res.* 2009; 11(4): e51. DOI: https://doi.org/10.2196/jmir.1258
- 194. **Webster R, Usherwood T, Joshi R,** et al. An Electronic Decision Support-Based Complex Intervention to Improve Management of Cardiovascular Risk in Primary Health Care: A Cluster Randomised Trial (INTEGRATE). *Med J Aust*. 2021; 214(9): 420–427. DOI: https://doi.org/10.5694/mja2.51030
- 195. **Buckley BS, Byrne MC, Smith SM.** Service organisation for the secondary prevention of ischaemic heart disease in primary care. *Cochrane Database of Systematic Reviews*. 2010; 3. DOI: https://doi. org/10.1002/14651858.CD006772.pub2
- 196. **Murphy E, Vellinga A, Byrne M,** et al. Primary Care Organisational Interventions for Secondary Prevention of Ischaemic Heart Disease: A Systematic Review and Meta-Analysis. *British Journal of General Practice*. 2015; 65(636): e460–e468. DOI: https://doi.org/10.3399/bjgp15X685681
- 197. Clark AM, Hartling L, Vandermeer B, Lissel SL, McAlister FA. Secondary Prevention Programmes for Coronary Heart Disease: A Meta-Regression Showing the Merits of Shorter, Generalist, Primary Care-Based Interventions. European Journal of Cardiovascular Prevention & Rehabilitation. 2007; 14(4): 538–546. DOI: https://doi.org/10.1097/HJR.0b013e328013f11a
- 198. **Ades PA, Keteyian SJ, Wright JS**, et al. Increasing Cardiac Rehabilitation Participation From 20% to 70%: A Road Map From the Million Hearts Cardiac Rehabilitation Collaborative. *Mayo Clin Proc*. 2017; 92(2): 234–242. DOI: https://doi.org/10.1016/j.mayocp.2016.10.014
- 199. **Adusumalli S, Jolly E, Chokshi NP,** et al. Referral Rates for Cardiac Rehabilitation Among Eligible Inpatients After Implementation of a Default Opt-Out Decision Pathway in the Electronic Medical Record. *JAMA Netw Open*. 2021; 4(1): e2033472. DOI: https://doi.org/10.1001/ jamanetworkopen.2020.33472
- 200. Catapano AL, De Caterina R, Jukema JW, et al. Addressing Current Challenges in Optimization of Lipid Management Following an ACS Event: Outcomes of the ACS EuroPath III Initiative. *Clinical Cardiology*. 2023; 46(4): 407–415. DOI: https://doi.org/10.1002/clc.23988
- 201. Michos ED, Udell JA. Am I Getting the Influenza Shot Too? Influenza Vaccination as Post-Myocardial Infarction Care for the Prevention of Cardiovascular Events and Death. *Circulation*. 2021; 144(18): 1485–1488. DOI: https://doi.org/10.1161/CIRCULATIONAHA.121.057534
- 202. **Jafri SH, Imran TF, Medbury E,** et al. Cardiovascular Outcomes of Patients Referred to Home Based Cardiac Rehabilitation. *Heart Lung.* 2022; 52: 1–7. DOI: https://doi.org/10.1016/j.hrtlng.2021.11.005
- 203. **Bozkurt B, Fonarow GC, Goldberg LR,** et al. Cardiac Rehabilitation for Patients with Heart Failure: JACC Expert Panel. *J Am Coll Cardiol*. 2021; 77(11): 1454–1469. DOI: https://doi.org/10.1016/j. jacc.2021.01.030

- 204. Pack QR, Johnson LL, Barr LM, et al. Improving Cardiac Rehabilitation Attendance and Completion through Quality Improvement Activities and a Motivational Program. *J Cardiopulm Rehabil Prev.* 2013; 33(3): 153–159. DOI: https://doi.org/10.1097/HCR.0b013e31828db386
- 205. **Seaman KL, Bulsara MK, Sanfilippo FM**, et al. Exploring the Association between Stroke and Acute Myocardial Infarction and Statins Adherence Following a Medicines Co-Payment Increase. *Res Social Adm Pharm*. 2021; 17(10): 1780–1785. DOI: https://doi.org/10.1016/j.sapharm.2021.01.011
- 206. **Wawruch M, Wimmer G, Jr., Murin J,** et al. Patient-Associated Characteristics Influencing the Risk for Non-Persistence with Statins in Older Patients with Peripheral Arterial Disease. *Drugs Aging*. 2019; 36(9): 863–873. DOI: https://doi.org/10.1007/s40266-019-00689-2
- 207. Cheen MHH, Tan YZ, Oh LF, Wee HL, Thumboo J. Prevalence of and Factors Associated with Primary Medication Non-Adherence in Chronic Disease: A Systematic Review and Meta-Analysis. Int J Clin Pract. 2019; 73(6): e13350. DOI: https://doi.org/10.1111/ijcp.13350
- 208. Hernández-Izquierdo C, González López-Valcárcel B, Morris S, Melnychuk M, Abásolo Alessón I. The Effect of a Change in Co-Payment on Prescription Drug Demand in a National Health System: The Case of 15 Drug Families by Price Elasticity of Demand. *PLoS One*. 2019; 14(3): e0213403. DOI: https://doi.org/10.1371/journal.pone.0213403
- 209. Dillon P, Smith SM, Gallagher P, Cousins G. Impact of Financial Burden, Resulting from Prescription Co-Payments, on Antihypertensive Medication Adherence in an Older Publically Insured Population. BMC Public Health. 2018; 18(1): 1282. DOI: https://doi.org/10.1186/s12889-018-6209-8
- 210. Ofori-Asenso R, Ilomäki J, Tacey M, et al. Predictors of First-Year Nonadherence and Discontinuation of Statins among Older Adults: A Retrospective Cohort Study. Br J Clin Pharmacol. 2019; 85(1): 227– 235. DOI: https://doi.org/10.1111/bcp.13797
- 211. van der Laan DM, Elders PJM, Boons C, Beckeringh JJ, Nijpels G, Hugtenburg JG. Factors Associated with Antihypertensive Medication Non-Adherence: A Systematic Review. *J Hum Hypertens*. 2017; 31(11): 687–694. DOI: https://doi.org/10.1038/jhh.2017.48
- 212. McRae I, van Gool K, Hall J, Yen L. Role of Cost on Failure to Access Prescribed Pharmaceuticals: The Case of Statins. *Appl Health Econ Health Policy*. 2017; 15(5): 625–634. DOI: https://doi.org/10.1007/s40258-017-0336-8
- 213. **Campbell DJT, Mitchell C, Hemmelgarn BR,** et al. Eliminating Medication Copayments for Low-Income Older Adults at High Cardiovascular Risk: A Randomized Controlled Trial. *Circulation*. 2023; 147(20): 1505–1514. DOI: https://doi.org/10.1161/CIRCULATIONAHA.123.064188
- 214. Fanaroff AC, Peterson ED, Kaltenbach LA, et al. Copayment Reduction Voucher Utilization and Associations with Medication Persistence and Clinical Outcomes: Findings from the ARTEMIS Trial. *Circulation: Cardiovascular Quality and Outcomes*. 2020; 13(5): e006182. DOI: https://doi.org/10.1161/ CIRCOUTCOMES.119.006182
- 215. **Kuwabara M, Mori M, Komoto S.** Japanese National Plan for Promotion of Measures against Cerebrovascular and Cardiovascular Disease. *Circulation*. 2021; 143(20): 1929–1931. DOI: https://doi. org/10.1161/CIRCULATIONAHA.120.052737
- 216. Lane C, Glassman A, Smitham. E. Using Health Taxes to Support Revenue: An Action Agenda for the IMF and World Bank; 2021.
- 217. **World Health Organization.** *Fiscal policies for diet and the prevention of noncommunicable diseases;* 2016.
- 218. Andreyeva T, Marple K, Moore TE, Powell LM. Evaluation of Economic and Health Outcomes Associated With Food Taxes and Subsidies: A Systematic Review and Meta-analysis. JAMA Netw Open. 2022; 5(6): e2214371. DOI: https://doi.org/10.1001/jamanetworkopen.2022.14371
- 219. Afshin A, Peñalvo JL, Del Gobbo L, et al. The Prospective Impact of Food Pricing on Improving Dietary Consumption: A Systematic Review and Meta-Analysis. *PLoS One*. 2017; 12(3): e0172277. DOI: https://doi.org/10.1371/journal.pone.0172277
- 220. Alagiyawanna A, Townsend N, Mytton O, Scarborough P, Roberts N, Rayner M. Studying the Consumption and Health Outcomes of Fiscal Interventions (Taxes and Subsidies) on Food and Beverages in Countries of Different Income Classifications; A Systematic Review. BMC Public Health. 2015; 15: 887. DOI: https://doi.org/10.1186/s12889-015-2201-8
- 221. Andreyeva T, Long MW, Brownell KD. The Impact of Food Prices on Consumption: A Systematic Review of Research on the Price Elasticity of Demand for Food. Am J Public Health. 2010; 100(2): 216–222. DOI: https://doi.org/10.2105/AJPH.2008.151415
- 222. **Powell LM, Chriqui JF, Khan T, Wada R, Chaloupka FJ.** Assessing the Potential Effectiveness of Food and Beverage Taxes and Subsidies for Improving Public Health: A Systematic Review of Prices, Demand and Body Weight Outcomes. *Obes Rev.* 2013; 14(2): 110–128. DOI: https://doi.org/10.1111/obr.12002
- 223. Zhang W, Lin S, Hopke PK, et al. Triggering of Cardiovascular Hospital Admissions by Fine Particle Concentrations in New York State: Before, During, and after Implementation of Multiple Environmental Policies and a Recession. *Environ Pollut*. 2018; 242(Pt B): 1404–1416. DOI: https://doi. org/10.1016/j.envpol.2018.08.030

- 224. Alcaraz A, Bardach AE, Espinola N, et al. Health and Economic Burden of Disease of Sugar-Sweetened Beverage Consumption in Four Latin American and Caribbean Countries: A Modelling Study. *BMJ Open.* 2023; 13(2): e062809. DOI: https://doi.org/10.1136/bmjopen-2022-062809
- 225. **Basto-Abreu A, Barrientos-Gutiérrez T, Vidaña-Pérez D,** et al. Cost-Effectiveness of the Sugar-Sweetened Beverage Excise Tax in Mexico. *Health Aff (Millwood)*. 2019; 38(11): 1824–1831. DOI: https://doi.org/10.1377/hlthaff.2018.05469
- 226. **Malik VS, Hu FB.** The Role of Sugar-Sweetened Beverages in the Global Epidemics of Obesity and Chronic Diseases. *Nat Rev Endocrinol*. 2022; 18(4): 205–218. DOI: https://doi.org/10.1038/s41574-021-00627-6
- 227. **Brørs G, Pettersen TR, Hansen TB,** et al. Modes of e-Health Delivery in Secondary Prevention Programmes for Patients with Coronary Artery Disease: A Systematic Review. *BMC Health Services Research*. 2019; 19: 1–24. DOI: https://doi.org/10.1186/s12913-019-4106-1
- 228. Jensen MT, Treskes RW, Caiani EG, et al. ESC Working Group on E-Cardiology Position Paper: Use of Commercially Available Wearable Technology for Heart Rate and Activity Tracking in Primary and Secondary Cardiovascular Prevention—In Collaboration with the European Heart Rhythm Association, European Association of Preventive Cardiology, Association of Cardiovascular Nursing and Allied Professionals, Patient Forum, and the Digital Health Committee. European Heart Journal-Digital Health. 2021; 2(1): 49–59. DOI: https://doi.org/10.1093/ehjdh/ztab011
- 229. **Su JJ, Liu JYW, Cheung DSK,** et al. Long-term Effects of eHealth Secondary Prevention on Cardiovascular Health: A Systematic Review and Meta-Analysis. *European Journal of Cardiovascular Nursing.* 2023; zvac116.
- 230. **WHO.** WHO Classification of Digital Health Interventions v1.0. World Health Organization. https:// apps.who.int/iris/bitstream/handle/10665/260480/WHO-RHR-18.06-eng.pdf. Published 2018. Accessed 2023.
- 231. **Shariful Islam SM, Farmer AJ, Bobrow K,** et al. Mobile Phone Text-Messaging Interventions Aimed to Prevent Cardiovascular Diseases (Text2PreventCVD): Systematic Review and Individual Patient Data Meta-Analysis. *Open Heart*. 2019; 6(2): e001017. DOI: https://doi.org/10.1136/openhrt-2019-001017
- 232. **Cruz-Cobo C, Bernal-Jiménez M, Vázquez-García R, Santi-Cano MJ.** Effectiveness of mHealth Interventions in the Control of Lifestyle and Cardiovascular Risk Factors in Patients After a Coronary Event: Systematic Review and Meta-analysis. *JMIR Mhealth Uhealth*. 2022; 10(12): e39593. DOI: https://doi.org/10.2196/39593
- 233. **Thakkar J, Kurup R, Laba TL,** et al. Mobile Telephone Text Messaging for Medication Adherence in Chronic Disease: A Meta-analysis. *JAMA Intern Med*. 2016; 176(3): 340–349. DOI: https://doi. org/10.1001/jamainternmed.2015.7667
- 234. Chow CK, Redfern J, Hillis GS, et al. Effect of Lifestyle-Focused Text Messaging on Risk Factor Modification in Patients with Coronary Heart Disease: A Randomized Clinical Trial. Jama. 2015; 314(12): 1255–1263. DOI: https://doi.org/10.1001/jama.2015.10945
- 235. **Chow CK, Thiagalingam A, Santo K,** et al. TEXT Messages to Improve MEDication Adherence and Secondary Prevention (TEXTMEDS) after Acute Coronary Syndrome: A Randomised Clinical Trial Protocol. *BMJ open*. 2018; 8(1): e019463. DOI: https://doi.org/10.1136/bmjopen-2017-019463
- 236. **Xiong S, Lu H, Peoples N,** et al. Digital Health Interventions for Non-Communicable Disease Management in Primary Health Care in Low- and Middle-Income Countries. *NPJ Digital Medicine*. 2023; 6(1): 12. DOI: https://doi.org/10.1038/s41746-023-00764-4
- 237. Tong HL, Quiroz JC, Kocaballi AB, et al. Personalized Mobile Technologies for Lifestyle Behavior Change: A Systematic Review, Meta-Analysis, and Meta-Regression. *Preventive Medicine*. 2021; 148: 106532. DOI: https://doi.org/10.1016/j.ypmed.2021.106532
- 238. Laranjo L, Ding D, Heleno B, et al. Do Smartphone Applications and Activity Trackers Increase Physical Activity in Adults? Systematic Review, Meta-Analysis and Metaregression. *British Journal of Sports Medicine*. 2021; 55(8): 422–432. DOI: https://doi.org/10.1136/bjsports-2020-102892
- 239. Frederix I, Caiani EG, Dendale P, et al. ESC e-Cardiology Working Group Position Paper: Overcoming Challenges in Digital Health Implementation in Cardiovascular Medicine. *European Journal of Preventive Cardiology*. 2019; 26(11): 1166–1177. DOI: https://doi.org/10.1177/2047487319832394
- 240. **Devi R, Singh SJ, Powell J, Fulton EA, Igbinedion E, Rees K.** Internet-Based Interventions for the Secondary Prevention of Coronary Heart Disease. *Cochrane Database of Systematic Reviews*; 2015(12). DOI: https://doi.org/10.1002/14651858.CD009386.pub2
- 241. **Sarraju A, Bruemmer D, Van Iterson E, Cho L, Rodriguez F, Laffin L.** Appropriateness of cardiovascular Disease Prevention Recommendations Obtained from a Popular Online Chat-Based Artificial Intelligence Model. *JAMA*. 2023; 329(10): 842–844. DOI: https://doi.org/10.1001/jama.2023.1044
- 242. **O'Hagan E, McIntyre D, Laranjo L.** Potential for a Chat-Based Artificial Intelligence Model to Facilitate Educational Messaging on Hypertension. *Hypertension*; 2023. DOI: https://doi.org/10.1161/ HYPERTENSIONAHA.123.21395

- 243. Laranjo L, Shaw T, Trivedi R, et al. Coordinating Health Care with Artificial Intelligence–Supported Technology for Patients with Atrial Fibrillation: Protocol for a Randomized Controlled Trial. *JMIR Research Protocols*; 2022; 11(4): e34470. DOI: https://doi.org/10.2196/34470
- 244. **Bates DW, Kuperman GJ, Wang S,** et al. Ten Commandments for Effective Clinical Decision Support: Making the Practice of Evidence-Based Medicine a Reality. *Journal of the American Medical Informatics Association*. 2003; 10(6): 523–530. DOI: https://doi.org/10.1197/jamia.M1370
- 245. **Kawamato K, Houlihan C, Balas E, Lobach D.** Improving Clinical Practice using Clinical Decision Support Systems: A Systematic Review of Trials to Identify Features Critical to Success. *British Medical Journal*. 2005; 330: 1–8. DOI: https://doi.org/10.1136/bmj.38398.500764.8F
- 246. Njie GJ, Proia KK, Thota AB, et al. Clinical Decision Support Systems and Prevention: A Community Guide Cardiovascular Disease Systematic Review. American Journal of Preventive Medicine. 2015; 49(5): 784–795. DOI: https://doi.org/10.1016/j.amepre.2015.04.006
- 247. Holbrook A, Pullenayegum E, Thabane L, et al. Shared Electronic Vascular Risk Decision Support in Primary Care: Computerization of Medical Practices for the Enhancement of Therapeutic Effectiveness (COMPETE III) Randomized Trial. *Archives of Internal Medicine*. 2011; 171(19): 1736–1744. DOI: https://doi.org/10.1001/archinternmed.2011.471
- 248. **Kwan JL, Lo L, Ferguson J,** et al. Computerised Clinical Decision Support Systems and Absolute Improvements in Care: Meta-Analysis of Controlled Clinical Trials. *Bmj.* 2020; 370. DOI: https://doi. org/10.1136/bmj.m3216
- 249. Cho I, Bates DW. Behavioral Economics Interventions in Clinical Decision Support Systems. *Yearbook of Medical Informatics*. 2018; 27(01): 114–121. DOI: https://doi.org/10.1055/s-0038-1641221
- 250. Peiris D, Usherwood T, Panaretto K, et al. Effect of a Computer-Guided, Quality Improvement Program for Cardiovascular Disease Risk Management in Primary Health Care: The Treatment of Cardiovascular Risk Using Electronic Decision Support Cluster-Randomized Trial. *Circulation: Cardiovascular Quality and Outcomes*. 2015; 8(1): 87–95. DOI: https://doi.org/10.1161/ CIRCOUTCOMES.114.001235
- 251. **Yan LL, Gong E, Gu W,** et al. Effectiveness of a Primary Care-Based Integrated Mobile Health Intervention for Stroke Management in Rural China (SINEMA): A Cluster-Randomized Controlled Trial. *Plos Medicine*. 2021; 18(4): e1003582. DOI: https://doi.org/10.1371/journal.pmed.1003582
- 252. **Tian M, Ajay VS, Dunzhu D,** et al. A Cluster-Randomized, Controlled Trial of a Simplified Multifaceted Management Program for Individuals at High Cardiovascular Risk (Simcard Trial) in Rural Tibet, China, and Haryana, India. *Circulation*. 2015; 132(9): 815–824. DOI: https://doi.org/10.1161/ CIRCULATIONAHA.115.015373
- 253. **Virani SS, Ramsey DJ, Westerman D,** et al. Cluster Randomized Trial of a Personalized Clinical Decision Support Intervention to Improve Statin Prescribing in Patients with Atherosclerotic Cardiovascular Disease. *Circulation*. 2023; 147(18): 1411–1413. DOI: https://doi.org/10.1161/ CIRCULATIONAHA.123.064226
- 254. Ramachandran HJ, Jiang Y, Tam WWS, Yeo TJ, Wang W. Effectiveness of Home-Based Cardiac Telerehabilitation as an Alternative to Phase 2 Cardiac Rehabilitation of Coronary Heart Disease: A Systematic Review and Meta-Analysis. *European Journal of Preventive Cardiology*. 2022; 29(7): 1017– 1043. DOI: https://doi.org/10.1093/eurjpc/zwab106
- 255. Jin K, Khonsari S, Gallagher R, et al. Telehealth Interventions for the Secondary Prevention of Coronary Heart Disease: A Systematic Review and Meta-Analysis. European Journal of Cardiovascular Nursing. 2019; 18(4): 260–271. DOI: https://doi.org/10.1177/1474515119826510
- 256. Lee KC, Breznen B, Ukhova A, Koehler F, Martin SS. Virtual Healthcare Solutions for Cardiac Rehabilitation: A Literature Review. *European Heart Journal-Digital Health*. 2023; 4(2): 99–111. DOI: https://doi.org/10.1016/j.jaccas.2022.05.027
- 257. **Content VG, Abraham HM, Kaihoi BH, Olson TP, Brewer LC.** Novel Virtual World-Based Cardiac Rehabilitation Program to Broaden Access to Underserved Populations: A Patient Perspective. *Case Reports*. 2022; 4(14): 911–914. DOI: https://doi.org/10.1016/j.jaccas.2022.05.027
- 258. **Thomas RJ, Beatty AL, Beckie TM,** et al. Home-Based Cardiac Rehabilitation: A Scientific Statement from the American Association of Cardiovascular and Pulmonary Rehabilitation, the American Heart Association, and the American College of Cardiology. *Circulation*. 2019; 140(1): e69–e89. DOI: https://doi.org/10.1161/CIR.0000000000663
- 259. Anderson L, Sharp GA, Norton RJ, et al. Home-Based versus Centre-Based Cardiac Rehabilitation. Cochrane Database of Systematic Reviews. 2017; 6. DOI: https://doi.org/10.1002/14651858. CD007130.pub4
- 260. **Imran HM, Baig M, Erqou S,** et al. Home-Based Cardiac Rehabilitation Alone and Hybrid with Center-Based Cardiac Rehabilitation in Heart Failure: A Systematic Review and Meta-Analysis. *Journal of the American Heart Association*. 2019; 8(16): e012779. DOI: https://doi.org/10.1161/JAHA.119.012779
- 261. Subedi N, Rawstorn JC, Gao L, Koorts H, Maddison R. Implementation of Telerehabilitation Interventions for the Self-Management of Cardiovascular Disease: Systematic Review. JMIR mHealth and uHealth. 2020; 8(11): e17957. DOI: https://doi.org/10.2196/17957

- 262. **Fisk M, Livingstone A, Pit SW.** Telehealth in the Context of COVID-19: Changing Perspectives in Australia, the United Kingdom, and the United States. *J Med Internet Res.* 2020; 22(6): e19264. DOI: https://doi.org/10.2196/19264
- 263. **de Melo Ghisi GL, Xu Z, Liu X,** et al. Impacts of the COVID-19 Pandemic on Cardiac Rehabilitation Delivery around the World. *Global Heart*. 2021; 16(1). DOI: https://doi.org/10.5334/gh.939
- 264. **Turk-Adawi K, Supervia M, Ghisi G,** et al. The Impact of ICCPR's Global Audit of Cardiac Rehabilitation: Where Are We Now and Where Do We Need To Go? *eClinicalMedicine*. 2023; 61. DOI: https://doi.org/10.1016/j.eclinm.2023.102092
- 265. **Brouwers RWM, Brini A, Kuijpers RWFH, Kraal JJ, Kemps HMC.** Predictors of Non-Participation in a Cardiac Telerehabilitation Programme: A Prospective Analysis. *European Heart Journal-Digital Health*. 2022; 3(1): 81–89. DOI: https://doi.org/10.1093/ehjdh/ztab105
- 266. Vanzella LM, Oh P, Pakosh M, Ghisi GLdM. Barriers and Facilitators to Virtual Education in Cardiac Rehabilitation: A Systematic Review of Qualitative Studies. *European Journal of Cardiovascular Nursing*. 2022; 21(5): 414–429. DOI: https://doi.org/10.1093/eurjcn/zvab114
- 267. Fuller RH, Perel P, Navarro-Ruan T, Nieuwlaat R, Haynes RB, Huffman MD. Improving Medication Adherence in Patients with Cardiovascular Disease: A Systematic Review. *Heart*. 2018; 104(15): 1238– 1243. DOI: https://doi.org/10.1136/heartjnl-2017-312571
- 268. Thom S, Poulter N, Field J, et al. Effects of a Fixed-Dose Combination Strategy on Adherence and Risk Factors in Patients with or at High Risk of CVD: The UMPIRE Randomized Clinical Trial. Jama. 2013; 310(9): 918–929. DOI: https://doi.org/10.1001/jama.2013.277064
- 269. **Castellano JM, Sanz G, Peñalvo JL,** et al. A Polypill Strategy to Improve Adherence: Results from the FOCUS Project. *J Am Coll Cardiol*. 2014; 64(20): 2071–2082. DOI: https://doi.org/10.1016/j.jacc.2014.08.021
- 270. Selak V, Elley CR, Bullen C, et al. Effect of Fixed Dose Combination Treatment on Adherence and Risk Factor Control among Patients at High Risk of Cardiovascular Disease: Randomised Controlled Trial in Primary Care. Bmj. 2014; 348. DOI: https://doi.org/10.1136/bmj.g3318
- 271. **Selak V, Webster R, Stepien S,** et al. Reaching Cardiovascular Prevention Guideline Targets with a Polypill-Based Approach: A Meta-Analysis of Randomised Clinical Trials. *Heart*. 2019; 105(1): 42–48. DOI: https://doi.org/10.1136/heartjnl-2018-313108
- 272. **Castellano JM, Pocock SJ, Bhatt DL,** et al. Polypill Strategy in Secondary Cardiovascular Prevention. *N* Engl J Med. 2022; 387(11): 967–977. DOI: https://doi.org/10.1056/NEJMoa2208275
- 273. **Sosa-Liprandi Á, Liprandi MIS, Alexánderson E,** et al. Clinical Impact of the Polypill for Cardiovascular Prevention in Latin America: A Consensus Statement of the Inter-American Society of Cardiology. *Global Heart*. 2019; 14(1): 3–16. e11. DOI: https://doi.org/10.1016/j.gheart.2018.10.001
- 274. WHO Model List of Essential Medicines 23rd List (2023) World Health Organization. https://apps. who.int/iris/bitstream/handle/10665/371090/WHO-MHP-HPS-EML-2023.02-eng.pdf. Published 2023. Accessed.
- 275. **Sanders GD, Neumann PJ, Basu A,** et al. Recommendations for Conduct, Methodological Practices, and Reporting of Cost-effectiveness Analyses: Second Panel on Cost-Effectiveness in Health and Medicine. *JAMA*. 2016; 316(10): 1093–1103. DOI: https://doi.org/10.1001/jama.2016.12195
- 276. Marquina C, Zomer E, Vargas-Torres S, et al. Novel Treatment Strategies for Secondary Prevention of Cardiovascular Disease: A Systematic Review of Cost-Effectiveness. *PharmacoEconomics*. 2020; 38(10): 1095–1113. DOI: https://doi.org/10.1007/s40273-020-00936-0
- 277. Ferro EG, Liu C-L, Kazi DS. Cost-Effectiveness and Affordability of Novel Cardiovascular Therapies: What Physicians Need to Know. *Heart*. 2021; 107(15): 1267–1268. DOI: https://doi.org/10.1136/ heartjnl-2021-319055
- 278. Wang X, Wen D, Chen Y, Ma L, You C. PCSK9 Inhibitors for Secondary Prevention in Patients with Cardiovascular Diseases: A Bayesian Network Meta-Analysis. *Cardiovascular Diabetology*. 2022; 21(1): 107. DOI: https://doi.org/10.1186/s12933-022-01542-4
- 279. **Hlatky MA, Kazi DS.** PCSK9 Inhibitors: Economics and Policy. J Am Coll Cardiol. 2017; 70(21): 2677–2687. DOI: https://doi.org/10.1016/j.jacc.2017.10.001
- 280. **Kazi DS, Moran AE, Coxson PG,** et al. Cost-Effectiveness of PCSK9 Inhibitor Therapy in Patients with Heterozygous Familial Hypercholesterolemia or Atherosclerotic Cardiovascular Disease. *Jama*. 2016; 316(7): 743–753. DOI: https://doi.org/10.1001/jama.2016.11004
- 281. Kazi DS, Virani SS. Implications of Cost-Effectiveness Analyses of Lipid-Lowering Therapies: From the Policy-Maker's Desk to the Patient's Bedside. *Progress in Cardiovascular Diseases*. 2019; 62(5): 406–413. DOI: https://doi.org/10.1016/j.pcad.2019.10.006
- 282. **Kazi DS, Wei PC, Penko J,** et al. Scaling Up Pharmacist-Led Blood Pressure Control Programs in Black Barbershops: Projected Population Health Impact and Value. *Circulation*. 2021; 143(24): 2406–2408. DOI: https://doi.org/10.1161/CIRCULATIONAHA.120.051782
- 283. Gaziano TA, Pandya A, Sy S, et al. Modeling the Cost Effectiveness and Budgetary Impact of Polypills for Secondary Prevention of Cardiovascular Disease in the United States. American Heart Journal. 2019; 214: 77–87. DOI: https://doi.org/10.1016/j.ahj.2019.04.020

- 284. Lin JK, Moran AE, Bibbins-Domingo K, et al. Cost-Effectiveness of a Fixed-Dose Combination Pill for Secondary Prevention of Cardiovascular Disease in China, India, Mexico, Nigeria, and South Africa: A Modelling Study. Lancet Glob Health. 2019; 7(10): e1346–e1358. DOI: https://doi.org/10.1016/S2214-109X(19)30339-0
- 285. Jahangiri R, Rezapour A, Malekzadeh R, Olyaeemanesh A, Roshandel G, Motevalian SA. Cost-Effectiveness of Fixed-Dose Combination Pill (Polypill) in Primary and Secondary Prevention of Cardiovascular Disease: A Systematic Literature Review. *PLoS One*. 2022; 17(7): e0271908. DOI: https://doi.org/10.1371/journal.pone.0271908
- 286. Burn E, Nghiem S, Jan S, et al. Cost-Effectiveness of a Text Message Programme for the Prevention of Recurrent Cardiovascular Events. *Heart*. 2017; 103(12): 893–894. DOI: https://doi.org/10.1136/ heartjnl-2016-310195
- 287. **Bhardwaj V, Spaulding EM, Marvel FA,** et al. Cost-Effectiveness of a Digital Health Intervention for Acute Myocardial Infarction Recovery. *Med Care*. 2021; 59(11): 1023–1030. DOI: https://doi. org/10.1097/MLR.00000000001636
- 288. Johnson HM, Gorre CE, Friedrich-Karnik A, Gulati M. Addressing the Bias in Cardiovascular Care: Missed & Delayed Diagnosis of Cardiovascular Disease in Women. *American Journal of Preventive Cardiology*. 2021; 8. DOI: https://doi.org/10.1016/j.ajpc.2021.100299
- 289. Jardim TV, Reiger S, Abrahams-Gessel S, et al. Disparities in Management of Cardiovascular Disease in Rural South Africa: Data From the HAALSI Study (Health and Aging in Africa: Longitudinal Studies of International Network for the Demographic Evaluation of Populations and Their Health Communities). *Circ Cardiovasc Qual Outcomes*. 2017; 10(11). DOI: https://doi.org/10.1161/ CIRCOUTCOMES.117.004094
- 290. Achterberg S, Soedamah-Muthu SS, Cramer MJ, Kappelle LJ, van der Graaf Y, Algra A. Prognostic Value of the Rose Questionnaire: A Validation with Future Coronary Events in the SMART Study. *Eur J Prev Cardiol*. 2012; 19(1): 5–14. DOI: https://doi.org/10.1177/1741826710391117
- 291. **Nazzal C, Frenz P, Alonso FT, Lanas F.** Effective Universal Health Coverage and Improved 1-Year Survival after Acute Myocardial Infarction: The Chilean Experience. *Health Policy Plan.* 2016; 31(6): 700–705. DOI: https://doi.org/10.1093/heapol/czv120
- 292. **Yan LL, Gong E, Gu W,** et al. Effectiveness of a PrimaryCare-Based Integrated Mobile Health Intervention for Stroke Management in Rural China (SINEMA): A Cluster-Randomized Controlled Trial. *PLoS Med.* 2021; 18(4): e1003582. DOI: https://doi.org/10.1371/journal.pmed.1003582
- 293. **Imran TF, Wang N, Zombeck S, Balady GJ.** Mobile Technology Improves Adherence to Cardiac Rehabilitation: A Propensity Score-Matched Study. *J Am Heart Assoc.* 2021; 10(15): e020482. DOI: https://doi.org/10.1161/JAHA.120.020482
- 294. Varghese MS, Beatty AL, Song Y, et al. Cardiac Rehabilitation and the COVID-19 Pandemic: Persistent Declines in Cardiac Rehabilitation Participation and Access Among US Medicare Beneficiaries. *Circ Cardiovasc Qual Outcomes*. 2022; 15(12): e009618. DOI: https://doi.org/10.1161/ CIRCOUTCOMES.122.009618

#### TO CITE THIS ARTICLE:

Laranjo L, Lanas F, Sun MC, Chen DA, Hynes L, Imran TF, Kazi DS, Kengne AP, Komiyama M, Kuwabara M, Lim J, Perel P, Piñeiro DJ, Ponte-Negretti CI, Séverin T, Thompson DR, Tokgözoğlu L, Yan LL, Chow CK. World Heart Federation Roadmap for Secondary Prevention of Cardiovascular Disease: 2023 Update. *Global Heart*. 2024; 19(1): 8. DOI: https://doi.org/10.5334/ gh.1278

Submitted: 09 November 2023 Accepted: 16 November 2023 Published: 22 January 2024

#### **COPYRIGHT**:

© 2024 The Author(s). This is an open-access article distributed under the terms of the Creative Commons Attribution 4.0 International License (CC-BY 4.0), which permits unrestricted use, distribution, and reproduction in any medium, provided the original author and source are credited. See http://creativecommons.org/ licenses/by/4.0/.

*Global Heart* is a peer-reviewed open access journal published by Ubiquity Press.

# ]u[ <mark></mark>